# ŵ

# MAHARASHTRA STATE BOARD OF TECHNICAL EDUCATION, MUMBAI

### TEACHING AND EXAMINATION SCHEME FOR POST S.S.C. DIPLOMA COURSES

SCHEME: G

**COURSE NAME: COMPUTER ENGINEERING GROUP** 

COURSE CODE: CO/CD/CM/CW/IF

DURATION OF COURSE: 6 SEMESTERS For CO/CM/CW/IF (8 SEMESTERS for CD) WITH EFFECT FROM 2012-13

SEMESTER: THIRD

DURATION: 16 WEEKS

FULL TIME / PART TIME : FULL TIME

FULL THVIE / TAKE THVIE . FULL THVIE								SCHEME . G									
				TEACHING		TEACHING		TEACHING				EXA	AMINATION SCHEME				
SR. NO.	SUBJECT TITLE	Abbrevi ation	Abbrevi SUB CODE		SCHEME P	PAPER	TH	(1)	PR	(4)	OR	(8)	TW	(9)	SW (17300)		
110.		ation	CODE	TH	TU	PR	HRS.	Max	Min	Max	Min	Max	Min	Max	Min	(17500)	
1	Applied Mathematics \$	AMS	17301	03			03	100	40								
2	Data Structure Using 'C'	DSU	17330	04		04	03	100	40	50#	20	1		25@	10		
3	Electrical Technology	ETE	17331	03		02	03	100	40					25@	10		
4	Relational Database Management System	RDM	17332	04		04	03	100	40			25#	10	50@	20	50	
5	Digital Techniques	DTE	17333	03		02	03	100	40					25@	10		
6	Graphical User Interface (GUI) Programming	GUI	17026			02				50@	20						
7	Professional Practices-I	PPO	17027			03								50@	20		
		17		500		100		25		175		50					

Student Contact Hours Per Week: 34 Hrs.

THEORY AND PRACTICAL PERIODS OF 60 MINUTES EACH.

Total Marks: 850

@- Internal Assessment, # - External Assessment, No Theory Examination, \$ - Common to all branches

Abbreviations: TH-Theory, TU-Tutorial, PR-Practical, ,OR-Oral, TW-Term Work, SW-Sessional Work

- > Conduct two class tests each of 25 marks for each theory subject. Sum of the total test marks of all subjects is to be converted out of 50 marks as sessional work (SW).
- > Progressive evaluation is to be done by subject teacher as per the prevailing curriculum implementation and assessment norms.
- ➤ Code number for TH, PR, OR and TW are to be given as suffix 1, 4, 8, 9 respectively to the subject code.

Course Name: All Branches of Diploma in Engineering & Technology

Course Code: AE/CE/CH/CM/CO/CR/CS/CW/DE/EE/EP/IF/EJ/EN/ET/EV/EX/IC/IE/IS/

ME/MU/PG/PT/PS/CD/CV/ED/EI/FE/IU/MH/MI

**Semester**: Third

**Subject Title: Applied Mathematics** 

Subject Code: 17301

#### **Teaching and Examination Scheme:**

Teaching Scheme					Examinati	on Scheme		
TH	TU	PR	PAPER HRS	TH	PR	OR	TW	TOTAL
03			03	100		1		100

#### NOTE:

> Two tests each of 25 marks to be conducted as per the schedule given by MSBTE.

> Total of tests marks for all theory subjects are to be converted out of 50 and to be entered in mark sheet under the head Sessional Work (SW).

#### **Rationale:**

Applied mathematics is designed for its applications in engineering and technology. It includes the topics integration, differential equation, probability distribution. The connection between applied mathematics and its applications in real life can be understood and appreciated.

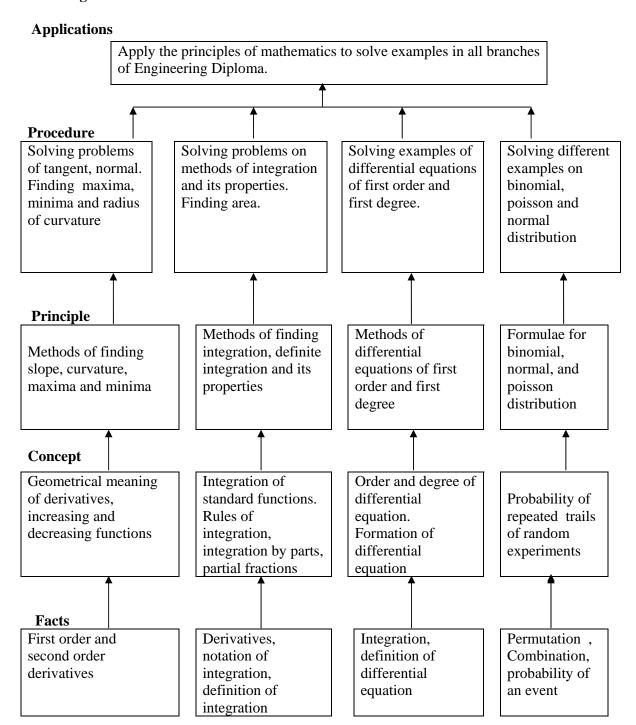
Derivatives are useful to find slope of the curve, maxima and minima of function, radius of curvature. Integral calculus helps in finding the area. In analog to digital converter and modulation system integration is important. Differential equation is used in finding curve. Probability is used in Metrology and quality control.

The fundamentals of this topic are directly useful in understanding engineering applications in various fields.

#### **General Objectives:**

Students will be able to:

- 1. Apply derivatives to find slope, maxima, minima and radius of curvature.
- 2. Apply integral calculus to solve different engineering problems.
- 3. Apply the concept of integration for finding area.
- 4. Apply differential equation for solving problems in different engineering fields.
- 5. Apply the knowledge of probability to solve the examples related to the production process.



# Theory:

Topic and Contents	Hours	Marks
<ul> <li>Topic-1 Applications of Derivative</li> <li>Specific objectives:</li> <li>➤ Find slope, curvature, maximum and minimum value of functions related to different engineering applications.</li> <li>Examples for finding slope, equations of tangent and normal to the curve</li> <li>Maxima and minima.</li> <li>Radius of curvature.</li> </ul>	06	16
Topic-2 Integral Calculus	<u> </u>	
<ul> <li>2.1 Integration</li></ul>	14	
<ul> <li>2.2 Definite Integrals</li> <li>Specific objectives:</li> <li>Solve problems on definite integrals using the properties.</li> <li>Definite integral- Definition, examples.</li> <li>Properties of definite integrals without proof and simple examples.</li> </ul>	08	44
2.3 Application of Definite Integrals  Specific objectives:  Find area.  1. Area under a curve. 2. Area between two curves.	04	
Topic 3 - Differential Equation. 3.1 Differential equation		
<ul> <li>Specific objectives:</li> <li>Solve the differential equation of first order and first degree</li> <li>Solve different engineering problems using differential equation</li> <li>Differential equation- Definition, order and degree of a differential equation. Formation of differential equation containing single constant.</li> <li>Solution of differential equation of first order and first degree for following types         <ul> <li>Variable separable form,</li> <li>Equation reducible to variable separable form.</li> <li>Linear differential equation.</li> <li>Homogeneous differential equation.</li> </ul> </li> <li>Exact differential equation.</li> </ul>	10	20

4

17301

Topic 4 - Probability		
4.1 Probability		
<ul> <li>Specific objectives:</li></ul>	02	20
<ul> <li>4.2 Probability Distribution</li> <li>Binomial distribution</li> <li>Poisson's Distribution</li> <li>Normal distribution</li> </ul>	04	
Total	48	100

# Learning Resources: 1) Books:

Sr. No	Title	Authors	Publication
1	Mathematic for Polytechnic	S. P. Deshpande	Pune Vidyarthi Girha Prakashan' Pune
2	Calculus : Single Variable	Robert. T. Smith	Tata McGraw Hill
3	Higher Engineering mathematics	B. V Ramana	Tata McGraw Hill
4	Higher Engineering mathematics	H. K. Dass	S .Chand Publication
5	Higher Engineering Mathematics	B. S. Grewal	Khanna Publication, New Delhi
6	Applied Mathematics	P. N. Wartikar	Pune Vidyarthi Griha Prakashan, pune

# 2) Websites:

i) www.khan academy

17301

**Course Name** : Computer Engineering Group

Course Code : CO/CM/IF/CD/CW

Semester : Third

Subject Title : Data Structure Using 'C'

Subject Code : 17330

#### **Teaching and Examination Scheme:**

Teaching Scheme					Examinati	on Scheme		
TH	TU	PR	PAPER HRS	TH	PR	OR	TW	TOTAL
04		04	03	100	50#	-1	25@	175

#### **NOTE:**

- > Two tests each of 25 marks to be conducted as per the schedule given by MSBTE.
- > Total of tests marks for all theory subjects are to be converted out of 50 and to be entered in mark sheet under the head Sessional Work. (SW)

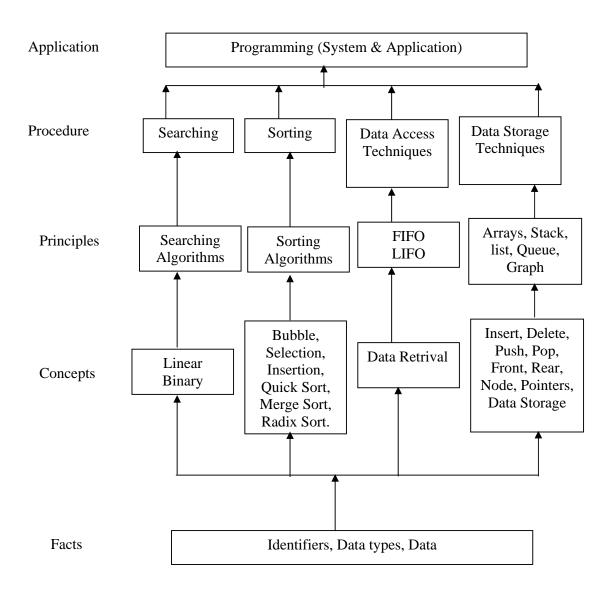
#### **Rationale:**

Data structure is a subject of primary importance to the discipline of Computer Science & Engineering. Data structure is a logical & mathematical model of storing & organizing data in a particular way in a computer. After learning this subject student will be able to identify the problem, analyze different algorithms to solve the problem & choose most appropriate data structure to represent the data.

#### **General Objectives:**

#### The student will be able to:

- Know the fundamentals of data structure
- Classify data structures.
- Select the appropriate data structure.
- Apply the different searching and sorting techniques.
- Apply different algorithms to solve the real world problem.



**Contents: Theory** 

Topic	Content	Hours	Marks
	Introduction to Data Structure		
	Specific Objective:		
	> To understand data structure organization & classification		
	> To understand operations on data structure.		
	To understand approaches to design an algorithm.		
	Knowing the complexity of an algorithm		
	1.1 Basic Terminology		
	Elementary data structure organization		
	Classification of data structure		
1	1.2 Operations on data structures	06	08
	Traversing, Inserting, deleting		
	<ul> <li>Searching, sorting, merging</li> </ul>		
	1.3 Different Approaches to designing an algorithm		
	<ul> <li>Top-Down approach</li> </ul>		
	Bottom-up approach		
	1.4 Complexity		
	Time complexity		
	Space complexity		
	1.5 Big 'O' Notation		
	Sorting and Searching		
	Specific Objective:		
	To understand and apply sorting algorithms on data.		
	To understand and apply searching algorithms on data.		
	2.1 Sorting Techniques		
	• Introduction		
	Selection sort		
2	• Insertion sort	10	16
	Bubble sort		
	Merge sort		
	Radix sort (Only algorithm)		
	• Shell sort (Only algorithm)		
	• Quick sort (Only algorithm)		
	2.2 Searching		
	• Linear search		
	Binary search  Stocks		
	Stacks Specific Objective:		
	To understand and apply the knowledge of the data structure –		
	'stack' in the application programs.		
	3.1 Introduction to stack		
	Stack as an abstract data type		
3	Representation of stack through arrays	12	18
	*		
	The state of the s		
3	<ul> <li>3.2 Applications of Stack</li> <li>Reversing a list</li> <li>Polish notations</li> <li>Conversion of infix to postfix expression</li> <li>Evaluation of postfix expression</li> </ul>		

	Conventing on infive into modify evenession		
	Converting an infix into prefix expression		
	Evaluation of prefix expression		
	Recursion		
	Queues		
	Specific Objective:		
	To understand and apply the knowledge of the data structure –		
	'Queue' in the application programs.		
	4.1 Introduction		
	Queues as an abstract data type		
4	Representation of a Queue as an array	08	12
	4.2 Types of Queue		
	Circular Queue		
	Double Ended Queue		
	Priority Queue		
	Dequeues		
	4.3 Applications of Queue		
	Linked List		
	Specific Objective:		
	➤ To understand and apply the knowledge of the data structure –		
	'Linked List' in the application programs.		
	5.1 Introduction		
	Terminologies: node, Address, Pointer,		
	Information, Next, Null Pointer, Empty list etc.		
_	5.2 Type of lists	0.0	
5	• Linear list	08	12
	Circular list		
	Doubly list		
	5.3 Operations on a singly linked list (only algorithm)		
	Traversing a singly linked list		
	Searching a linked list		
	<ul> <li>Inserting a new node in a linked list</li> </ul>		
	<ul> <li>Deleting a node from a linked list</li> </ul>		
	Trees		
	Specific Objective:		
	To understand and apply the knowledge of the data structure –		
	'Trees' on data.		
	6.1 Introduction		
	Terminologies: tree ,degree of a node, degree of a tree, level of		
	a node, leaf node, Depth / Height of a tree, In-degree & out-		
	Degree, Directed edge, Path, Ancestor & descendant nodes.		
6	6.2 Type of Trees	10	10
6	• General tree	12	18
	Binary tree     Binary search tree (BST)		
	Binary search tree (BST).      Binary tree trevered (only algorithm)		
	6.3 Binary tree traversal (only algorithm)		
	• In order traversal		
	Preorder traversal		
	Post order traversal		
	6.4 Expression tree		

	Graph and Hashing		
	Specific Objective:		
	➤ To understand and apply the knowledge of 'graph' and		
	'hashing' function on data.		
	7.1 Introduction		
	• Terminologies: graph, node (Vertices), arcs (edge), directed		
	graph, in-degree, out-degree, adjacent, successor, predecessor,		
	relation, weight, path, length.	08	
7	7.2 Representations of a graph		1.6
/	Array Representation		16
	Linked list Representation		
	7.3 Traversal of graphs		
	• Depth-first search (DFS).		
	Breadth-first search (BFS).		
	7.4 Applications of Graph		
	7.5 Hashing		
	Hash function		
	Collision resolution techniques		
	Total	64	100

#### **Practical:**

#### Skills to be developed:

#### **Intellectual Skills:**

- 1. Classify data structures.
- 2. Select the appropriate data structure.
- 3. Apply the different searching and sorting techniques.
- 4. Apply different algorithms to solve the real world problem.

#### **Motor Skills:**

1. Operate the computer system

### **List of Practical:**

- 1. Perform insertion & deletion operation on one dimensional array.
- 2. Implement the searching of the given number in one dimensional array using linear search and binary search methods.
- 3. Write a program to sort the given list represented using array in ascending order by sorting techniques like bubble sort, insertion sort and selection sort.
- 4. Understand the concept of stack and implement PUSH and POP operations on stack using array.
- 5. Understand the concept of Queue and implement insertion and deletion operation on Queue using array.
- 6. Understand the concept of Link list and implement operations on Singly Link list.

- 7. Understand how to create a Binary Tree.
- 8. Understand and create a graph of n vertices using an adjacency list.
- 9. Understand the concept of Hashing and write a program to search an element using Hashing techniques
- 10. Seminar on mini study project.

#### **Learning Resources:**

#### 1 Books:

Sr. No.	Author	Title	Publisher
1	ISRD Group New Delhi	Data structure Using C	Tata McGraw Hill
2	Reema Thareja	Data Structure Using C	OXFORD University Press
3	Ashok Kamthane	Introduction to data structures in C	Pearson
4	Prof. P.S. Deshpande, Prof D.G. kakde	C & data structures	Dreamtech press
5	Amitava Nag & Jyoti Prakash Singh	Data structures & Algorithms Using C	Vikas

#### 2 Websites:

http://www.oupinheonline.com/book/thareja-data-structures-using-c/9780198065449 www.vikaspublishing.com/teachersmannual.aspx www.pearsoned.co.in/prc

www.phindia.com/learningresources.aspx

#### 3. Mini Project:

Use any resources for mini projects in Data Structure.

**Course Name** : Computer Engineering Group

Course Code : CO/CM/IF/CD/CW

Semester : Third

Subject Title : Electrical Technology

Subject Code : 17331

#### **Teaching and Examination Scheme:**

Tea	ching Sc	heme				Examination	on Scheme	
TH	TU	PR	PAPER HRS	TH	PR	OR	TW	TOTAL
03		02	03	100			25@	125

#### NOTE:

- > Two tests each of 25 marks to be conducted as per the schedule given by MSBTE.
- > Total of tests marks for all theory subjects are to be converted out of 50 and to be entered in mark sheet under the head Sessional Work (SW).

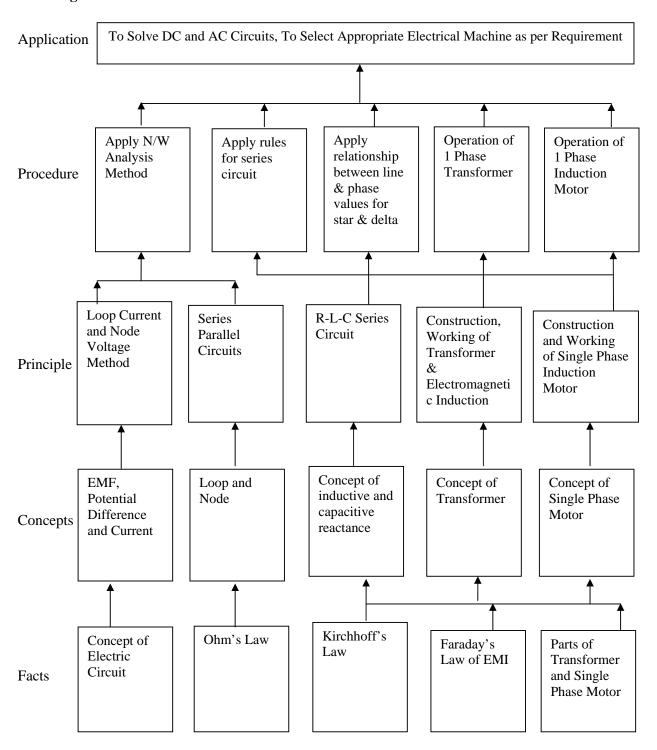
#### **Rationale:**

This subject is an allied subject for diploma in computer engineering, computer technology and information technology course. As the present industry job profile requires multi engineering knowledge, this subject gives the basic knowledge of electrical engineering. The technicians & supervisors from all branches of engineering have to deal with various types of electrical gadgets & equipments. Electrical engineering involves the conception, design, development, & production of the electrical or electronic products & systems needed by our technological society. Hence, it is important to study electric circuits, different electrical machines, their principles and working characteristics. This subject covers analysis of ac and dc networks, working principles of commonly used ac motors. The basic concepts studied in this subject will be very useful for understanding of other higher level subjects in further study.

#### **General Objectives:**

The student will be able to:

- Know the concepts of D.C. Circuits.
- Understand concept of A.C. Circuits.
- Know the importance of 3 phase circuits.
- Know construction and working of different electrical machines.



# Theory:

Topic and Contents	Hours	Marks
Topic 1: D.C. Circuits	2	
Specific Objectives		
Understand practical use of KCL and KVL		
Represent complicated network by single equivalent resistance		
Contents:		
1.1 Concept of Emf, Potential Difference, D.C. Current & D.C.Voltage		
(Symbols and Units)		
1.2 Basic Laws and their application:	08	12
Ohm's Law		12
Kirchhoff's Current & Voltage Law		
Mesh Loop Current Method (Two loops only)		
<ul> <li>Node Voltage Method (Two nodes only)</li> </ul>		
1.3 Simplification of Networks		
Series & Parallel Circuits		
Star-Delta & Delta-Star Conversion		
• (Simple Numerical on 1.2 and 1.3)		
Topic 2: A.C. Fundamentals		
Specific Objectives		
Understand nature of sine waveform & calculate its parameters		
➤ Identify inductive and capacitive load		
Contents:		
2.1 Basics of Electromagnetism		
Concept of magnetic Flux     Concept of Polystones		
Concept of Reluctance     Founday's Law of Electromagnetic Induction		
<ul><li>Faraday's Law of Electromagnetic Induction</li><li>Lenz's law</li></ul>		
<ul> <li>Statically &amp; Dynamically Induced EMF.</li> <li>Concept of Inductance, Capacitance, Inductive &amp; Capacitive</li> </ul>		
Reactance		
2.2 Sinusoidal Representation With Equation of Alternating V & I (08)	10	26
Concept of Angular Velocity, Frequency, Cycle & Time Period	10	
<ul> <li>Concept of Alignar Velocity, Frequency, Cycle &amp; Time Feriod</li> <li>Concept of Peak Value, Average Value &amp; RMS Value</li> </ul>		
Concept of Feak Value, Average Value & RIVIS Value     Concept of Form & Peak Factor		
2.3 Phase of AC Quantities (Definition & phasor representation)		
Phase and Phase Difference		
In-Phase Quantity		
Lagging Quantity		
Leading Quantity		
2.4 Behavior of AC Circuits (Waveforms, Equations & Phasor Diagrams)		
AC Circuits Containing Resistance Only		
AC Circuits Containing Inductance Only		
AC Circuits Containing Capacitance Only		
• (Simple Numerical on 2.2 & 2.4)		

Tonio 2. AC Souice Cinquit		
Topic 3: AC Series Circuit		
Specific Objectives		
Understand concept of impedance		
Distinguish between active, reactive and apparent power		
Contents:		
3.1Concept of Impedance and Impedance Triangle		
3.2 Concept of Power Factor and Its Significance	10	20
3.3 Phasor Diagram, Voltage and Current Equation	10	20
RL Series Circuit		
RC Series Circuit		
<ul> <li>RLC Series Circuit and series resonance</li> </ul>		
3.4 Active, Reactive and Apparent power, Power Triangle		
3.5 Measurement of single phase power using Dynamometer Type wattmeter		
(Simple Numerical on 3.3 and 3.4)		
Topic 4: Three Phase Circuits		
Specific Objectives		
Distinguish between 1 phase and 3 phase a.c. nature		
Develop balanced load.		
Contents:		
4.1 Advantages of Three Phase Circuits over single phase circuits		
4.2 Concept of Three Phase Supply, Its Waveforms Representations		
& Phase Sequence, Concept of Balanced Load.		
• •		
4.3 Star Connected Balanced System	06	14
Relation Between Phase and line Current      Relation Between Phase and line Values		
Relation Between Phase and line Voltage  The Phase and line Voltage		
• Equation for Three Phase Power		
Phasor Diagram  AAB II G		
4.4 Delta Connected Balanced System		
Relation Between Phase and Line Current      Relation Between Phase and Line Values		
Relation Between Phase and line Voltage  The Phase and line Voltage		
• Equation for Three Phase Power		
Phasor Diagram (Simple Numerical on 4.3 & 4.4)		
Topic 5: Electrical Machines		
Specific Objectives		
Able to select motor depending on application		
➤ Able to specify transformer w.r.t. specifications.		
Contents:		
5.1 Single Phase Induction Motor: Principle of Working, Operation and		
Application of		
Resistance Split Phase Motors		
Capacitor Start Motors		
Shaded Pole Motors	4.0	• 0
• Universal Motors	10	20
5.2 Transformer Construction		
Construction and Working Principle  On the Construction and Working Principle  On the Construction and Working Principle  On the Construction and Working Principle		
Classification of Transformers		
5.3 Transformer Operation		
Emf Equation (No Derivation)  Voltage and Compact Paris		
Voltage and Current Ratio  Fig. 1 - Voltage Reportation  Fig. 2 - Voltage Reportation  Fig. 2 - Voltage Reportation  Fig. 3 - Voltage Reportation  Fig. 3 - Voltage Reportation  Fig. 4 - Voltage Reportation  Fig. 5 - Voltage Reportation  Fig. 4 - Voltage Reportation  Fig.		
Efficiency and Voltage Regulation		
5.4 Auto Transformer		
Construction and Working		
Comparison With Two Winding Transformer		
Topic 6: Electrical Safety	04	08

Specific Objectives		
Aware about earthing need		
➤ Able to identify cause of problem		
Contents:		
6.1 Earthing of Electrical Equipment		
Pipe earthing		
Plate earthing		
6.2 Fuses		
<ul> <li>Classification of Fuses and basic terms related with it</li> </ul>		
Miniature Circuit Breaker		
<ul> <li>Comparison between fuse and MCB</li> </ul>		
6.3 Electric shock and its effects		
<ul> <li>Factors Affecting Lethality of Electric shock</li> </ul>		
<ul> <li>Precautions Against Electric Shock</li> </ul>		
Handling Shock Victims		
Total	48	100

#### **Intellectual Skills:**

- 1. Identify and select suitable electrical instruments for measurement
- 2. Identify and give specifications of electrical motors and transformers
- 3. Distinguish between 1 phase and 3 phase nature.
- 4. Identify safety equipments required.
- 5. Decide the procedure for setting experiments.

#### **Motor Skills:**

- 1. Draw wiring diagram
- 2. Make wiring connections to connect electrical equipments and instruments.
- 3. Measure electrical power and other electrical quantities.
- 4. Use of safety devices while working.

#### **List of Practical:**

- 1. Know your electrical laboratory.
- 2. Verify Kirchhoff's law.
- 3. Verify star delta & delta star conversion.
- 4. Observe sine wave of 1 KHz, 2V on CRO and determine its time period, RMS, average value.
- 5. Determine the resistance, inductance and impedance of choke coil by observing its response to A.C. and D.C. supply.
- 6. Draw the phasor diagram and determine the power factor of R-L-C series circuit
- 7. Verify the relationship between line and phase values of voltages and currents in three phase balanced star and delta connected load.
- 8. Identify the type of transformer based on the transformation ratio of single phase transformer.
- 9. Determine efficiency and single phase transformer at no load, half load and full load by conducting load test.
- 10. Prepare wiring for one lamp control using two switches.

**Note:** All the above experiments are compulsory.

#### **List of Assignments:**

- 1. Four Mathematical Assignments, each of minimum 25 problems on topics 1 to 4.
- 2. Six Assignment based on theory questions, each of minimum 20 questions from all topics.

#### **Learning Resources:**

#### 1. Books:

Sr. No.	Author	Title	Publisher	
1	R.S.Ananda Murthy	Basic Electrical Engineering	PEARSON	
2	S.N. Singh	Basic Electrical Engineering	PHI Learning	
3.	D.C.Kulshreshtha	Basic Electrical Engineering	Mc Graw Hill	
4.	B.L.Theraja	Electrical Technology Vol – I and II	S.Chand and Co.	

#### 2. Websites:

- www.wikipedia.org
- http://xiendianqi.en.made-in-china.com/
- http://ewh.ieee.org/soc/es/
- http://ecmweb.com/mag/electric\_minimizing\_ac\_induction/
- http://www.electrical-technologies.com/

## 3. List of Equipments:

- 1. D. C. Power Supply
- 2. Different kits as per practical list
- 3. CRO
- 5. Signal Generator
- 4. 1 phase Transformer
- 5. Analog/Digital Multimeters
- 6. Connector, banana pins, crocodile pins

**Course Name** : Computer Engineering Group

Course Code : CO/CM/IF/CD/CW

Semester : Third

Subject Title : Relational Database Management System

Subject Code : 17332

#### **Teaching and Examination Scheme:**

Teac	hing Sch	neme	<b>Examination Scheme</b>					
TH	TU	PR	PAPER HRS	TH	PR	OR	TW	TOTAL
04		04	03	100		25#	50@	175

#### NOTE:

- > Two tests each of 25 marks to be conducted as per the schedule given by MSBTE.
- > Total of tests marks for all theory subjects are to be converted out of 50 and to be entered in mark sheet under the head Sessional Work. (SW)

#### **Rationale:**

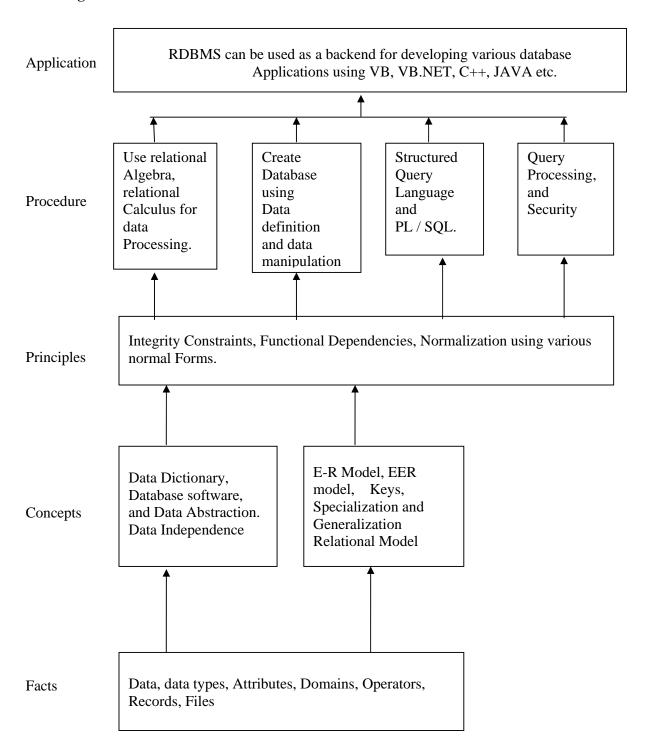
Each and every Organization like shopping mall, hospital, banking, institutes, Industry etc. needs to share huge amount of data in effective manner. This subject enables to create, store, modify and extract information from a database.

Relational database management system has been developed to manage the information stored in the database. After learning this subject student will be able to use RDBM package as a backend for developing database applications.

#### **General Objectives:**

The Students will be able to:

- 1. Design the database structure with appropriate data tables.
- 2. Aware of proper specifications of data.
- 3. Create normalized database file.
- 3. Understand Query Processing.



# Theory:

Topic No.	Contents	Hours	Marks
01	<ul> <li>Database System Concept</li> <li>Specific Objectives:         <ul> <li>State the importance of DBMS effectiveness and database tools.</li> <li>State the advantages of using database system to store operational data.</li> <li>Explain the concept of RDBMS</li> <li>Describe the overall structure of DBMS &amp; Architecture of Client/Server system.</li> <li>Explain the concept of data mining and data warehousing</li> </ul> </li> <li>1.1 An Introduction to database.         <ul> <li>Data, database, DBMS, Disadvantages of file processing system, advantages of DBMS over file processing system ,</li></ul></li></ul>	08	16

02	Relational Data Model and Security and Integrity Specification Specific Objectives:  Explain the commercial data processing applications by using various data models.  Implement the Concept of E-R Model.  Describe the process of Normalization & Design database structure using various Normal forms to reduce redundancy.  Explain the various data constraints.  Explain the need of data security.  1 Data Model  Network Model  Relational Model  Relational Model  Relational Model: - Basic Concepts Attributes and Domains.  Key Concepts:- Candidate key, Primary key, Foreign key and Super key.  3 E-R model, Components of ER Model, Types of attributes, role indicator, weak & strong entity set.  4 Enhanced ER Model: Introduction, Specialization & Generalization  Security and Integrity Security Se	14	22
	indicator, weak & strong entity set.  2.4 Enhanced ER Model: Introduction, Specialization & Generalization  2.5 Relational Algebra and Relational Calculus.		

	T / COT		
	Interactive SQL		
	Specific Objectives:		
	Design SQL queries to Create Relational database and		
	apply data constraints.		
	Design the queries for data manipulation.		
	Implement the queries using various operators & functions		
	Design the queries for controlling in Database.		
	Explain the concept of transaction processing.		
	3.1 Introduction to SQL		
	3.2 Data Types in SQL		
	3.3 DDL Commands: CREATE, ALTER, DROP, TRUNCATE,		
	DESC, RENAME, Truncate, Creating a User, Use of data		
	constraints		
03	3.4 DML Commands: INSERT, UPDATE, DELETE, CALL	18	26
0.5	3.5 SQL Operators: Arithmetic Operators, Comparison Operators,	10	20
	Logical Operators, Set Operators, Range Searching operators-		
	Between, Pattern matching operators-Like.		
	3.6 Oracle Functions: String, Arithmetic, Date and time, Aggregate		
	Functions and Miscellaneous Functions. Conversion Functions,		
	Special Date formats using To_char() function		
	3.7 Queries using Group by, having, and Order by clause, Joins, Types		
	of Joins, Sub queries.		
	3.8 DCL Commands: COMMIT, SAVEPOINT, ROLLBACK,		
	GRANT, REVOKE.		
	3.9 DQL Commands: SELECT.		
	3.10 Transaction Processing: The concept of Transaction, ACID		
	properties, States of Transaction, Concurrent execution of		
	Multiple transaction, Serializability.		
	Advance SQL: SQL Performance Tuning		
	Specific Objectives:		
	Design SQL queries for implementation of VIEWS,		
	SEQUENES, INDEXES, SNAPSHOT and SYNONYM.		
	<b>4.1 Views:</b> What are Views? The Create View Command, Updating		
	Views, Views and Joins, Views and Sub queries, What Views		
04	cannot do?, Dropping Views.	08	12
04	4.2 <b>Sequences</b> : Creating Sequences, Altering Sequences, Dropping	00	12
	Sequences.		
	4.3 <b>Indexes</b> : Index Types, Creating of an Index: Simple Unique, and		
	Composite Index, Dropping Indexes.		
	4.4 <b>Snapshots:</b> Creating a Snapshot, Altering Snapshot, Dropping a		
	Snapshot.		
	4.5 <b>Synonyms:</b> Creating a Synonyms, Dropping a Synonyms.		

	PL/SQL , Database Objects & Security		
	Specific Objectives:		
	> State the features and components of the PL/SQL.		
	Write simple PL/SQL Code using control structure and		
	handle various exceptions.		
	Create stored procedures and implement functions & create		
	database trigger using PL/SQL.		
	Provide security to database using Locks in PL./SQL		
	5.1 Introduction of PL/SQL, Advantages of PL/SQL, The		
	PL/SQL Block Structure, PL/SQL execution environment,		
	PL/SQL data Types, Variables, Constants		
	5.2 <b>Control Structure:</b> Conditional Control, Iterative Control,		
	Sequential Control.		
05	5.2 <b>Exception handling:</b> Predefined Exception, User defined	16	24
	Exception.		
	5.3 <b>Cursors:</b> Implicit and Explicit Cursors, Declaring, Opening		
	and Closing a Cursor, Fetching a Record from Cursor, Cursor		
	for loops, Parameterized Cursors.		
	5.4 <b>Procedures:</b> Advantages, Creating, Executing and Deleting a Stored Procedure.		
	5.5 <b>Functions:</b> Advantages, Creating, Executing and Deleting a Function.		
	5.6 <b>Database Triggers:</b> Use of Database Triggers, How to apply		
	database Triggers, Types of Triggers, Syntax for Creating		
	Trigger, Deleting Trigger.		
	5.7 <b>PL/SQL security-</b> Locks, Types of Locks-shared & exclusive.		
	Locking strategy-Implicit &Explicit		
	Total	64	100
L	1000	٠.	100

#### **Practicals:**

#### **Intellectual skills:**

- 1. Write the fields of data base
- 2. Decide proper specifications
- 3. Execute Query Processing and transaction processing.
- 4. Prepare appropriate data tables
- 5. Writing of Sequential steps

#### **Note:**

- All the experiments shall be performed using Oracle 8i or Higher Versions.
- Students shall maintain a lab manual, giving details of the work-carried out during every practical session.
- Assessment shall be done based on the lab manual. This lab manual shall be submitted as term-work.

#### **List of Practical:**

Sr. No.	Title of Experiment	No. of Hours				
1	Designing E-R diagrams. Designing a Normalized Database.	04				
2	Creating & Executing DDL commands in SQL. & Apply various Integrity constraints on table.					
3	Creating & Executing DML commands in SQL.	04				
4	Writing Queries using various operators & Arithmetic, String Functions.	06				
5	Executing Data Conversion functions such as To_char(), To_Number() and To_date().  Execute various Date functions and also display special date formats using To_char() function.	04				
6	Executing Queries using the Select Command with Where, Having ,Group by and order by clauses also execute the queries using aggregate functions.	06				
7	Execute the queries for implementation of Inner, Outer and Cross Join.	04				
8	Executing DCL commands in SQL.	02				
9	Implementation of Views.	04				
10	Execute Indexes, Sequences,, Snpashots and synonyms in SQL.	04				
11	Write the basic PL/SQL Programs and also Write a PL/SQL programs using if then else, for, while and nested loop.	04				
12	Write a PL/SQL code to implement implicit and explicit cursors.	02				
13	Write PL/SQL Programs based on Exceptions handling.(Predefined and user-defined exceptions)	02				
14	Write PL/SQL code for creating Procedures ,functions and database triggers.	06				
15	Write a PL/SQL code to lock the table in shared mode and exclusive mode.	04				
	Total	64				

# **Learning Resources:**

#### 1. Books:

Sr. No.	Author	Title	Publisher
1.	Korth	Database System Concepts(4 <sup>th</sup> Edition)	Tata McGraw Hill
2.	ISRD Group	Introduction to Database Management Systems	Tata McGraw Hill
3.	SQL ,PL/SQL the Programming language of Oracle	Ivan Bayross(4 <sup>th</sup> edition)	ВРВ
4.	Chakrabarti Dasgupta	Advanced Database Management System	Dreamtech

#### 2. Websites:

- 1. wielyIndia.com or DreamtechPress.com
- 2. http://phindia.com/gupta/chapter/chapter1.pdf
- 3. www.williamstannings.com

**Course Name: Computer Engineering Group** 

Course Code: CO/CM/IF/CD/CW

**Semester**: Third

**Subject Title: Digital Techniques** 

Subject Code: 17333

**Teaching and Examination Scheme:** 

Teac	ching Scl	neme	Examination Scheme					
TH	TU	PR	PAPER HRS	TH	PR	OR	TW	TOTAL
03		02	03	100			25@	125

#### NOTE:

- > Two tests each of 25 marks to be conducted as per the schedule given by MSBTE.
- > Total of tests marks for all theory subjects are to be converted out of 50 and to be entered in mark sheet under the head Sessional Work. (SW)

#### **Rationale:**

The application areas of digital electronics have been increasing day by day, resulting in unprecedented interest in the subject. The power of digital techniques and systems can be seen from wide variety of industrial machinery, computers, microprocessors, house hold appliances, medical equipment, internet, e-banking etc. which are based on principles of digital electronics. So the subject Digital Techniques has been introduced as a core technology subject, in Computer Engineering Curriculum.

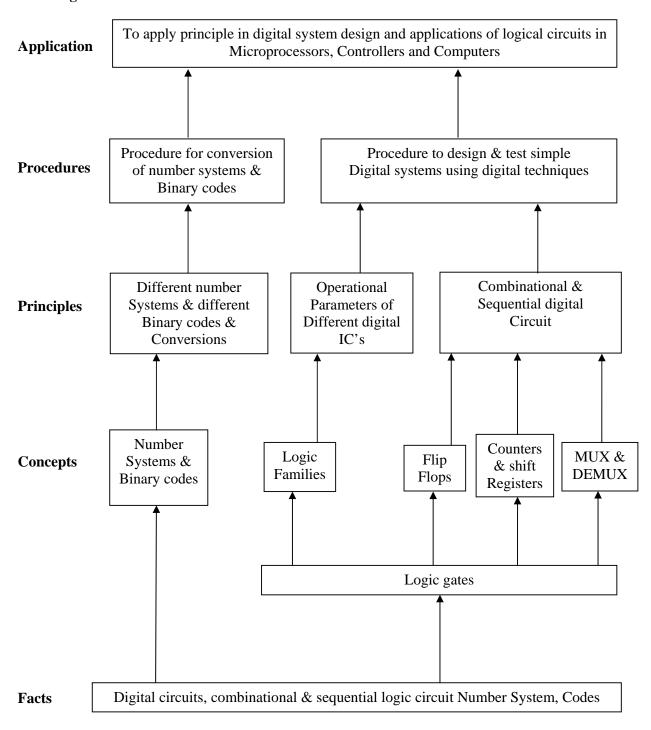
It will enable the students to assemble, design, test and troubleshoot logical circuits like:-MUX, DEMUX, COUNTERS, REGISTERS. This subject covers the number systems, basic & logic gates, combinational & sequential logic circuits, memories and ADC / DAC converters which form an important part of digital systems.

This subject is the foundation for knowledge of computers, Advanced Microprocessor and Embedded Systems.

#### **Objectives**:

The student will be able to:

- 1. Understand the Digital Systems and Logic Families
- 2. Select a logic gate for specific application
- 3. Draw ladder network diagrams



Theory

Topic No.	Name of the Topic	Hours	Marks
110.	Introduction to Digital Techniques		
01	Objectives:-  ➤ Understand the Digital Systems and Logic Families.  ➤ Identification and conversion of different number systems.  1.1 Digital signal, Digital systems- Positive and Negative Logic, Advantages, Disadvantages and Applications of Digital Systems  1.2 Logic families- Characteristics, Classification - TTL, CMOS, ECL (Comparison only) (No circuits)  1.3 Number System- Classification - Binary, Octal, Decimal, Hexadecimal number system, Conversion of number systems, 1's complement and 2's complement, Binary arithmetic, BCD code, BCD arithmetic.	08	16
02	Logic Gates Objectives:-  ➤ Understand Boolean Laws and concept of Logic Gates.  2.1 Basic gates (AND,OR, NOT), Universal gates(NAND, NOR), Derived gates(EX-OR, EX-NOR) - Logical symbol, logical expression and truth table of gates- Deriving all gates using universal gates, Multiple input gates (3 - inputs)  2.2 Boolean laws- De Morgan's theorems.  (10 Marks)  2.3 Application of Boolean laws to simplify the Boolean expressions.  2.4 Construction of logical circuits by simplifying the Boolean Expression.  (08 Marks)	08	18
03	<ul> <li>Combinational Logic Circuits</li> <li>Objectives:- <ul> <li>Reduction of Boolean expression using K-map</li> <li>Understanding and designing of Multiplexer, Demultiplexer, Encoder, and Decoder.</li> </ul> </li> <li>3.1 SOP &amp; POS − Concept, Standardization.</li> <li>3.2 K-map representation of logical functions minimization using 2, 3, 4 variables.</li> <li>3.3 Designing of (a) Half adder and Half subtractor (b) Full adder and Full subtractor using K-map, basic gates and universal gates.</li> <li>3.4 Multiplexer − Block diagram, Truth table, Logical expression and logic diagram of Multiplexers (2:1, 4:1, 8:1and 16:1), Multiplexer Tree.</li> <li>3.5 Demultiplexer − Block diagram, Truth table, Logical expression and logic diagram of Demultiplexer (1:2, 1:4, 1:8and 1:16), Demultiplexer Tree. <ul> <li>(14 Marks)</li> </ul> </li> <li>3.6 Priority Encoders - Decimal to BCD Encoder (IC 74147) and Octal to Binary (IC 74148) - Block diagram, Truth table.</li> <li>3.7 Decoder - BCD to 7-segment Decoder (IC 7447) - Block diagram, Truth table.</li> </ul>	12	24

04	Sequential Logic Circuit Objectives:-  ➤ Understanding the concept one bit memory cell – Flip-flop and their Applications.  4.1 Introduction to Sequential Logic Circuit – Difference between combinational and sequential circuit  4.2 One-bit memory cell, clock signal – Triggering methods: edge triggering and level triggering (Positive and Negative)  4.3 Flip Flops - R S flip-flop, Clocked R S flip flop, J-K flip flop, Master slave J-K flip flop, D- flip flop and T-flip flop - using NAND gates - Symbol , Logic diagram, working, truth table and Timing diagram.  4.4 Applications of flip flops −  a) Counters – Concept,     Modulus:- Types of counters, Comparison     Asynchronous counter (3 bit, 4 bit),     mod N-counter, Synchronous counter (3-bit) −     Designing, Working, Truth Table, Timing diagram and Applications.  b) Shift register - SISO, SIPO, PISO, PIPO (4-bit) −     Block diagram, Working, Truth Table, Timing diagram and Applications.     Universal Shift register (IC 7495) (Only pin diagram)  (14 Marks)  4.5 Memories − Classification − Explanation of RAM, ROM, PROM, EPROM, E²PROM.  (04 Marks)  A-D And D-A Converters (No Mathematical Derivations)	14	28
05	<ul> <li>A-D And D-A Converters (No Mathematical Derivations)</li> <li>Objectives:- <ul> <li>To understand different Analog to Digital and Digital to Analog Conversion Techniques.</li> </ul> </li> <li>5.1 DAC - Weighted resistor and R-2R Ladder - Circuit diagram, working, Advantages and Disadvantages- DAC specifications</li> <li>5.2 ADC - Ramp, Dual slope and Successive approximation - Circuit diagram, working, Advantages and Disadvantages- ADC Specifications.</li> </ul>	04	08
	Total	48	100

#### **Intellectual Skills:**

- 1) Understand various logic families and number system
- 2) Understand Boolean Algebra and design the logic circuits
- 3) Design Combinational and Sequential Logic circuits using logic gates and their applications
- 4) Know different types of memories in computers
- 5) Understand the concept of data conversion from Analog to Digital and vice- versa

#### **Motor Skills:**

- 1) Ability to build the circuit.
- 2) To observe the result and handling the equipments.

# List of Practical (Any TEN) including MINI PROJECT:-

Sr. No	Title of Experiments	No. of Hours
	To know your laboratory of Digital Technique and Study of Digital IC	
1	datasheets and noting down the characteristics for TTL & CMOS logic	03
	families.	
2	Verification of truth table of logic gates.	03
3	Verification of De Morgan's theorem.	03
4	Construction of Half adder and Full adder.	03
5	Implementation of Combinational Circuit using Multiplexer	03
6	Construction of 7-segment decoder driver.	03
7	Verification of truth table of Flip flops.	03
8	Universal Shift Register.	03
9	Decade counter using IC 7490.	03
10	Design of 3-bit Synchronous counter.	03
11	A MINI PROJECT (Design, Assemble, Test and Troubleshoot) integrating minimum two digital ICs	05

# **Learning Resources:**

#### **Books:**

Sr. No.	Title	Title Author	
01	Modern Digital Electronics	R. P. Jain	Tata McGraw Hill
02	Digital Principles	Malvino Leach	Prentice Hall of India
03	Digital Fundamentals	Thomas Floyd	Pearson
04	Digital Electronics	Anil K Maini	Wiley Precise Text Book

# CDs, PPTs, etc:

www.vikaspublishing.com/teachermanual.aspx

### Website:

www.digitalcircuits.com

**Course Name: Computer Engineering Group** 

**Course Code:** CO/CM/IF/CD/CW

**Semester**: Third

**Subject Title:** Graphic User Interface (GUI) Programming

Subject Code: 17026

**Teaching and Examination Scheme** 

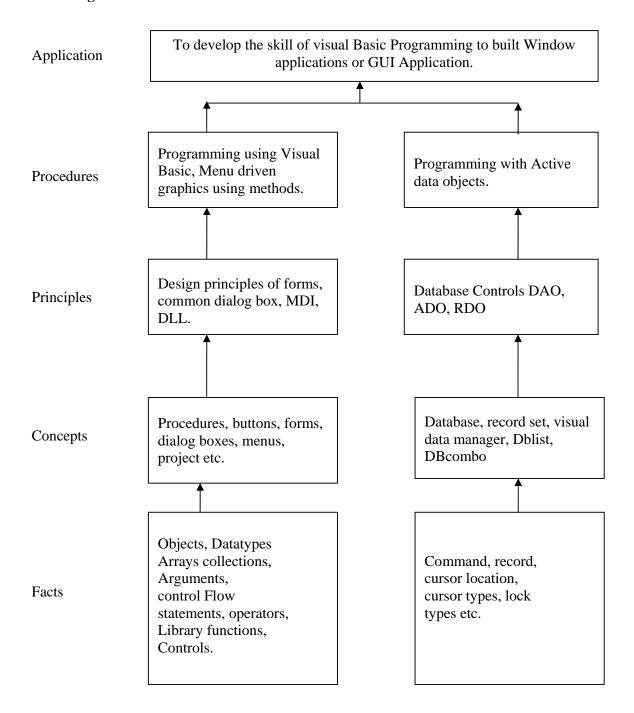
Teaching Scheme			Examination Scheme					
TH	TU	PR	PAPER HRS	TH	PR	OR	TW	TOTAL
		02			50@			50

#### **Rationale:**

Nowadays, computer is being used in each and every organization to maintain their data. Graphical user interface (GUI) makes working with data easy and convenient.

GUI helps to understand the complete development environment, programming and data access tools. The contents are designed to understand and implement windows / desktop Applications.

The students will be able to design and develop windows applications. They can also understand and use the different categories of controls, data access technologies, working with forms.



#### **Content:**

Note: Contents of theory should be taught in practical period with the help of LCD projector.

	Activity	Hours
• I	ntroduction to GUI Environment	
T	Theory	
	ntroduction of GUI, Environment of VB, Concept of VB Program, Project	
	orms and Controls.	
A	Activity 1	
	• VB 6.0 Installation with demonstration.	
	<ul> <li>Introduction of different windows of VB, Windows forms and</li> </ul>	2
	Controls.	2
T	Cheory	
	<ul> <li>Use of Class, Object, Property, Methods and events.</li> </ul>	
	<ul> <li>Drag &amp; Drop Operations, Validating and Processing, user inputs,</li> </ul>	
	managing with menus.	
A	Activity 2	
_	Perform mathematical operation using Textbox and Labels.	
• I	ntroduction to Basic Concept of Visual Basic.	
T	<b>Theory</b> Understand the basic concepts such as,	
	Data types, Variants.	
	• Variables, Constants.	
	• Arrays – REDIM statement, Array related functions.	
	Collection, procedure, functions.	
	Argument passing and return values.	
	<ul> <li>Input box and message box.</li> </ul>	
	• Control flow statement.	3
	Loop statement.	Ü
	Nested control structure.	
	• Exit statement.	
	Operators – arithmetic, logical, relational, string.	
	<ul> <li>Functions – String, Math's, Date and Time.</li> </ul>	
	<ul> <li>Date and time formats.</li> </ul>	
	<ul><li>Control loops (do, for, while)</li></ul>	
	<ul> <li>Control statements (if-then, if-then-else, Selection option)</li> </ul>	
	<ul> <li>Using text box, Command button, Label, options, combo box, input</li> </ul>	
	and message box.	
	Activity 3	
	• To use date, time, string, mathematical function and control statement	
	by using different controls.	
• V	Vorking with Controls & Events.	
	Theory	
	Command Buttons, Checkboxes, Option Button.	
	<ul> <li>Scroll bars and Sliders.</li> </ul>	
	Picture Boxes and Image Controls.	
	<ul> <li>Chart and Grid Control</li> </ul>	
A	Activity 4	
	To change height, width of Image using Image control, picture box	
	and Scrollbars.	
T	Theory	
	v	

File system controls - drive, file, directory list box Container - frame. Events- load, Click, etc. Activity 5 Design a form using directory, drives, file list and dialog box controls.  Theory Text Box and Rich Text boxes List Box, Combo Box, Dialog Box.  Activity 6 Design text Editor. Perform Cut, Copy, Paste, replace text and save file.  Timer Control Basic controls like - line, shape, circle, RGB, Paint picture. Events- load, Click, etc.  Activity 7 Design Timer Control Application. Check Start, stop events in Timer.  Module, Class Module, MDI, Menu Editor And Graphics Theory Concept of module, class module, MDI, DLL's and how to use them. Creating own menu using menu editor, popup menu. Advanced controls: Common dialog box, Tree view, List view, rich text box Control, windows common controls, status bar, tab control, image list, MSchart. Concept of lass module, module MDI, DLL and how to use them Using RTF Control.  Activity 8 Design MDI Form. Drag & Drop Menu Bar, status bar & tool bar on MDI.  Introduction to Database Connectivity and Report Generation. Theory Concept of database, record, record set, connection DSN and DSN less connection Data bound controls – text box, combo box, list box, DB grid, DB Combo, MS flex grid. Visual Data Manager. Database Controls- ADO, DAO, RDO. Object connection, record set, parameter, cursor types, lock types. Activity 9 Use different database controls such as ADO, RDO, DAO to perform insert, delete, update operation on database records. Concept of Crystal Report. Use crystal report in application. It should get print by particular search criteria.		
Events- load, Click, etc.     Activity 5     Design a form using directory, drives, file list and dialog box controls.  Theory     Text Box and Rich Text boxes     List Box, Combo Box, Dialog Box.  Activity 6     Design text Editor.     Perform Cut, Copy, Paste, replace text and save file.  Theory     Timer Control     Basic controls like — line, shape, circle, RGB, Paint picture.     Events- load, Click, etc  Activity 7     Design Timer Control Application.     Check Start, stop events in Timer.  Module, Class Module, MDI, Menu Editor And Graphics Theory     Concept of module, class module, MDI, DLL's and how to use them.     Creating own menu using menu editor, popup menu.     Advanced controls: Common dialog box, Tree view, List view, rich text box Control, windows common controls, status bar, tab control, image list, MSchart.     Concept of class module, module MDI, DLL and how to use them Using RTF Control.  Activity 8     Design MDI Form.     Drag & Drop Menu Bar, status bar & tool bar on MDI.  Introduction to Database Connectivity and Report Generation. Theory     Concept of database, record, record set, connection DSN and DSN less connection     Data bound controls – text box, combo box, list box, DB grid, DB Combo, MS flex grid.     Visual Data Manager.     Database Controls- ADO, DAO, RDO.     Object connection, record set, parameter, cursor types, lock types.  Activity 9     Use different database controls such as ADO, RDO, DAO to perform insert, delete, update operation on database records.  Concept of Crystal Report.     Use crystal report in application.     It should get print by particular search criteria.  A Mini Project In VB 6.0(Teacher Shall Guide Topic on the above activities)	File system controls – drive, file, directory list box	
Activity 5  Design a form using directory, drives, file list and dialog box controls.  Theory  Text Box and Rich Text boxes List Box, Combo Box, Dialog Box.  Activity 6  Design text Editor. Perform Cut, Copy, Paste, replace text and save file.  Theory  Timer Control Basic controls like – line, shape, circle, RGB, Paint picture. Events- load, Click, etc  Activity 7  Design Timer Control Application. Check Start, stop events in Timer.  Module, Class Module, MDI, Menu Editor And Graphics Theory  Concept of module, class module, MDI, DLL's and how to use them. Creating own menu using menu editor, popup menu. Advanced controls: Common dialog box, Tree view, List view, rich text box Control, windows common controls, status bar, tab control, image list, MSchart. Concept of class module, module MDI, DLL and how to use them Using RTF Control.  Activity 8  Design MDI Form. Drag & Drop Menu Bar, status bar & tool bar on MDI.  Introduction to Database Connectivity and Report Generation. Theory Concept of database, record, record set, connection DSN and DSN less connection Data bound controls – text box, combo box, list box, DB grid, DB Combo, MS flex grid. Visual Data Manager. Database Controls- ADO, DAO, RDO. Object connection, record set, parameter, cursor types, lock types. Activity 9  Use different database controls such as ADO, RDO, DAO to perform insert, delete, update operation on database records. Theory Concept of Crystal Report. Use crystal report in application. It should get print by particular search criteria.	• Container – frame.	
Design a form using directory, drives, file list and dialog box controls.  Theory  Text Box and Rich Text boxes List Box, Combo Box, Dialog Box.  Activity 6  Design text Editor. Perform Cut, Copy, Paste, replace text and save file.  Theory  Timer Control Basic controls like – line, shape, circle, RGB, Paint picture. Events- load, Click, etc  Activity 7 Design Timer Control Application. Check Start, stop events in Timer.  Module, Class Module, MDI, Menu Editor And Graphics Theory Concept of module, class module, MDI, DLL's and how to use them. Creating own menu using menu editor, popup menu. Advanced controls: Common dialog box, Tree view, List view, rich text box Control, windows common controls, status bar, tab control, image list, MSchart. Concept of elass module, module MDI, DLL and how to use them Using RTF Control.  Activity 8 Design MDI Form. Drag & Drop Menu Bar, status bar & tool bar on MDI.  Introduction to Database Connectivity and Report Generation. Theory Concept of database, record, record set, connection DSN and DSN less connection Data bound controls – text box, combo box, list box, DB grid, DB Combo, MS ficx grid. Visual Data Manager. Database Controls- ADO, DAO, RDO. Object connection, record set, parameter, cursor types, lock types.  Activity 9 Use different database controls such as ADO, RDO, DAO to perform insert, delete, update operation on database records.  Theory Concept of Crystal Report. Use crystal report in application. It should get print by particular search criteria.	<ul> <li>Events- load, Click, etc.</li> </ul>	
Theory  Text Box and Rich Text boxes List Box, Combo Box, Dialog Box.  Activity 6  Design text Editor. Perform Cut, Copy, Paste, replace text and save file.  Theory  Timer Control Basic controls like – line, shape, circle, RGB, Paint picture. Events- load, Click, etc  Activity 7 Design Timer Control Application. Check Start, stop events in Timer.  Module, Class Module, MDI, Menu Editor And Graphics Theory  Concept of module, class module, MDI, DLL's and how to use them. Creating own menu using menu editor, popup menu. Advanced controls: Common dialog box, Tree view, List view, rich text box Control, windows common controls, status bar, tab control, image list, MSchart. Concept of class module, module MDI, DLL and how to use them Using RTF Control.  Activity 8 Design MDI Form. Drag & Drop Menu Bar, status bar & tool bar on MDI.  Introduction to Database Connectivity and Report Generation. Theory Concept of database, record, record set, connection DSN and DSN less connection Data bound controls – text box, combo box, list box, DB grid, DB Combo, MS flex grid. Visual Data Manager. Database Controls- ADO, DAO, RDO. Object connection, record set, parameter, cursor types, lock types. Activity 9 Use different database controls such as ADO, RDO, DAO to perform insert, delete, update operation on database records. Theory Concept of Crystal Report & Data report. Activity 10 Design Crystal Report to Data report. Use crystal report in application. It should get print by particular search criteria.	Activity 5	
Theory  Text Box and Rich Text boxes List Box, Combo Box, Dialog Box.  Activity 6  Design text Editor. Perform Cut, Copy, Paste, replace text and save file.  Theory  Timer Control Basic controls like – line, shape, circle, RGB, Paint picture. Events- load, Click, etc  Activity 7  Design Timer Control Application. Check Start, stop events in Timer.  Module, Class Module, MDI, Menu Editor And Graphics Theory  Concept of module, class module, MDI, DLL's and how to use them. Creating own menu using menu editor, popup menu. Advanced controls: Common dialog box, Tree view, List view, rich text box Control, windows common controls, status bar, tab control, image list, MSchart. Concept of class module, module MDI, DLL and how to use them Using RTF Control.  Activity 8  Design MDI Form. Drag & Drop Menu Bar, status bar & tool bar on MDI.  Introduction to Database Connectivity and Report Generation. Theory  Concept of database, record, record set, connection DSN and DSN less connection Data bound controls – text box, combo box, list box, DB grid, DB Combo, MS flex grid. Visual Data Manager. Database Controls. ADO, DAO, RDO. Object connection, record set, parameter, cursor types, lock types. Activity 9  Use different database controls such as ADO, RDO, DAO to perform insert, delete, update operation on database records. Theory Concept of Crystal Report & Data report. Activity 10  Design Crystal Report. Use crystal report in application. It should get print by particular search criteria.	<ul> <li>Design a form using directory, drives, file list and dialog box</li> </ul>	
Text Box and Rich Text boxes List Box, Combo Box, Dialog Box.  Activity 6 Design text Editor. Perform Cut, Copy, Paste, replace text and save file.  Theory Timer Control Basic controls like – line, shape, circle, RGB, Paint picture. Events- load, Click, etc  Activity 7 Design Timer Control Application. Check Start, stop events in Timer.  Module, Class Module, MDI, Menu Editor And Graphics Theory Concept of module, class module, MDI, DLL's and how to use them. Creating own menu using menu editor, popup menu. Advanced controls: Common dialog box, Tree view, List view, rich text box Control, windows common controls, status bar, tab control, image list, MSchart. Concept of class module, module MDI, DLL and how to use them Using RTF Control.  Activity 8 Design MDI Form. Drag & Drop Menu Bar, status bar & tool bar on MDI. Introduction to Database Connectivity and Report Generation. Theory Concept of database, record, record set, connection DSN and DSN less connection Data bound controls – text box, combo box, list box, DB grid, DB Combo, MS flex grid. Visual Data Manager. Database Controls - ADO, DAO, RDO. Object connection, record set, parameter, cursor types, lock types. Activity 9 Use different database controls such as ADO, RDO, DAO to perform insert, delete, update operation on database records. Concept of Crystal Report. Use crystal report in application. It should get print by particular search criteria. A Mini Project In VB 6.0(Teacher Shall Guide Topic on the above activities)		
List Box, Combo Box, Dialog Box.  Activity 6  Design text Editor. Perform Cut, Copy, Paste, replace text and save file.  Theory  Timer Control Basic controls like – line, shape, circle, RGB, Paint picture. Events- load, Click, etc  Activity 7  Design Timer Control Application. Check Start, stop events in Timer.  Module, Class Module, MDI, Menu Editor And Graphics Theory Concept of module, class module, MDI, DLL's and how to use them. Creating own menu using menu editor, popup menu. Advanced controls: Common dialog box, Tree view, List view, rich text box Control, windows common controls, status bar, tab control, image list, MSchart. Concept of class module, module MDI, DLL and how to use them Using RTF Control.  Activity 8  Design MDI Form. Drag & Drop Menu Bar, status bar & tool bar on MDI.  Introduction to Database Connectivity and Report Generation. Theory  Concept of database, record, record set, connection DSN and DSN less connection Data bound controls – text box, combo box, list box, DB grid, DB Combo, MS flex grid. Visual Data Manager. Database Controls- ADO, DAO, RDO. Object connection, record set, parameter, cursor types, lock types. Activity 9  Use different database controls such as ADO, RDO, DAO to perform insert, delete, update operation on database records. Theory Concept of Crystal Report. Use crystal Report in application. It should get print by particular search criteria.	Theory	3
Activity 6  Design text Editor. Perform Cut, Copy, Paste, replace text and save file.  Theory  Timer Control Basic controls like – line, shape, circle, RGB, Paint picture. Events- load, Click, etc Activity 7 Design Timer Control Application. Check Start, stop events in Timer.  Module, Class Module, MDI, Menu Editor And Graphics Theory Concept of module, class module, MDI, DLL's and how to use them. Creating own menu using menu editor, popup menu. Advanced controls: Common dialog box, Tree view, List view, rich text box Control, windows common controls, status bar, tab control, image list, MSchart. Concept of class module, module MDI, DLL and how to use them Using RTF Control.  Activity 8 Design MDI Form. Drag & Drop Menu Bar, status bar & tool bar on MDI. Introduction to Database Connectivity and Report Generation. Theory Concept of database, record, record set, connection DSN and DSN less connection Data bound controls – text box, combo box, list box, DB grid, DB Combo, MS flex grid. Visual Data Manager. Database Controls- ADO, DAO, RDO. Diject connection, record set, parameter, cursor types, lock types. Activity 9 Use different database controls such as ADO, RDO, DAO to perform insert, delete, update operation on database records. Theory Concept of Crystal Report. Use crystal report in application. It should get print by particular search criteria.	<ul> <li>Text Box and Rich Text boxes</li> </ul>	
Design text Editor. Perform Cut, Copy, Paste, replace text and save file.  Theory  Timer Control Basic controls like – line, shape, circle, RGB, Paint picture. Events- load, Click, etc  Activity 7 Design Timer Control Application. Check Start, stop events in Timer.  Module, Class Module, MDI, Menu Editor And Graphics Theory Concept of module, class module, MDI, DLL's and how to use them. Creating own menu using menu editor, popup menu. Advanced controls: Common dialog box, Tree view, List view, rich text box Control, windows common controls, status bar, tab control, image list, MSchart. Concept of class module, module MDI, DLL and how to use them Using RTF Control.  Activity 8 Design MDI Form. Drag & Drop Menu Bar, status bar & tool bar on MDI.  Introduction to Database Connectivity and Report Generation. Theory Concept of database, record, record set, connection DSN and DSN less connection Data bound controls – text box, combo box, list box, DB grid, DB Combo, MS flex grid. Visual Data Manager. Database Controls- ADO, DAO, RDO. Object connection, record set, parameter, cursor types, lock types. Activity 9 Use different database controls such as ADO, RDO, DAO to perform insert, delete, update operation on database records. Theory Concept of Crystal Report. Use crystal report in application. It should get print by particular search criteria. A Mini Project In VB 6.0(Teacher Shall Guide Topic on the above activities)	<ul> <li>List Box, Combo Box, Dialog Box.</li> </ul>	
Perform Cut, Copy, Paste, replace text and save file.  Theory  Timer Control Basic controls like – line, shape, circle, RGB, Paint picture. Events- load, Click, etc  Activity 7  Design Timer Control Application. Check Start, stop events in Timer.  Module, Class Module, MDI, Menu Editor And Graphics Theory  Concept of module, class module, MDI, DLL's and how to use them. Creating own menu using menu editor, popup menu. Advanced controls: Common dialog box, Tree view, List view, rich text box Control, windows common controls, status bar, tab control, image list, MSchart. Concept of class module, module MDI, DLL and how to use them Using RTF Control.  Activity 8  Design MDI Form. Drag & Drop Menu Bar, status bar & tool bar on MDI.  Introduction to Database Connectivity and Report Generation. Theory  Concept of database, record, record set, connection DSN and DSN less connection Data bound controls – text box, combo box, list box, DB grid, DB Combo, MS flex grid. Visual Data Manager. Database Controls- ADO, DAO, RDO. Object connection, record set, parameter, cursor types, lock types. Activity 9  Use different database controls such as ADO, RDO, DAO to perform insert, delete, update operation on database records. Theory Concept of Crystal Report & Data report. Activity 10  Design Crystal Report in application. It should get print by particular search criteria.	Activity 6	
Theory  Timer Control Basic controls like – line, shape, circle, RGB, Paint picture. Events- load, Click, etc  Activity 7  Design Timer Control Application. Check Start, stop events in Timer.  Module, Class Module, MDI, Menu Editor And Graphics Theory Concept of module, class module, MDI, DLL's and how to use them. Creating own menu using menu editor, popup menu. Advanced controls: Common dialog box, Tree view, List view, rich text box Control, windows common controls, status bar, tab control, image list, MSchart. Concept of class module, module MDI, DLL and how to use them Using RTF Control.  Activity 8  Design MDI Form. Drag & Drop Menu Bar, status bar & tool bar on MDI.  Introduction to Database Connectivity and Report Generation. Theory Concept of database, record, record set, connection DSN and DSN less connection Data bound controls – text box, combo box, list box, DB grid, DB Combo, MS flex grid. Visual Data Manager. Database Controls- ADO, DAO, RDO. Object connection, record set, parameter, cursor types, lock types. Activity 9  Use different database controls such as ADO, RDO, DAO to perform insert, delete, update operation on database records. Theory Concept of Crystal Report. Use crystal report in application. It should get print by particular search criteria.  A Mini Project In VB 6.0(Teacher Shall Guide Topic on the above activities)	<ul> <li>Design text Editor.</li> </ul>	
<ul> <li>Timer Control</li> <li>Basic controls like – line, shape, circle, RGB, Paint picture.</li> <li>Events- load, Click, etc</li> <li>Activity 7</li> <li>Design Timer Control Application.</li> <li>Check Start, stop events in Timer.</li> <li>Module, Class Module, MDI, Menu Editor And Graphics Theory</li> <li>Concept of module, class module, MDI, DLL's and how to use them.</li> <li>Creating own menu using menu editor, popup menu.</li> <li>Advanced controls: Common dialog box, Tree view, List view, rich text box Control, windows common controls, status bar, tab control, image list, MSchart.</li> <li>Concept of class module, module MDI, DLL and how to use them Using RTF Control.</li> <li>Activity 8</li> <li>Design MDI Form.</li> <li>Drag &amp; Drop Menu Bar, status bar &amp; tool bar on MDI.</li> <li>Introduction to Database Connectivity and Report Generation.</li> <li>Theory</li> <li>Concept of database, record, record set, connection DSN and DSN less connection</li> <li>Data bound controls – text box, combo box, list box, DB grid, DB Combo, MS flex grid.</li> <li>Visual Data Manager.</li> <li>Database Controls- ADO, DAO, RDO.</li> <li>Object connection, record set, parameter, cursor types, lock types.</li> <li>Activity 9</li> <li>Use different database controls such as ADO, RDO, DAO to perform insert, delete, update operation on database records.</li> <li>Theory Concept of Crystal Report.</li> <li>Use crystal report in application.</li> <li>It should get print by particular search criteria.</li> <li>A Mini Project In VB 6.0(Teacher Shall Guide Topic on the above activities)</li> </ul>	<ul> <li>Perform Cut, Copy, Paste, replace text and save file.</li> </ul>	
<ul> <li>Basic controls like – line, shape, circle, RGB, Paint picture.</li> <li>Events- load, Click, etc</li> <li>Activity 7</li> <li>Design Timer Control Application.</li> <li>Check Start, stop events in Timer.</li> <li>Module, Class Module, MDI, Menu Editor And Graphics Theory</li> <li>Concept of module, class module, MDI, DLL's and how to use them.</li> <li>Creating own menu using menu editor, popup menu.</li> <li>Advanced controls: Common dialog box, Tree view, List view, rich text box Control, windows common controls, status bar, tab control, image list, MSchart.</li> <li>Concept of class module, module MDI, DLL and how to use them Using RTF Control.</li> <li>Activity 8</li> <li>Design MDI Form.</li> <li>Drag &amp; Drop Menu Bar, status bar &amp; tool bar on MDI.</li> <li>Introduction to Database Connectivity and Report Generation.</li> <li>Theory</li> <li>Concept of database, record, record set, connection DSN and DSN less connection</li> <li>Data bound controls – text box, combo box, list box, DB grid, DB Combo, MS flex grid.</li> <li>Visual Data Manager.</li> <li>Database Controls- ADO, DAO, RDO.</li> <li>Object connection, record set, parameter, cursor types, lock types.</li> <li>Activity 9</li> <li>Use different database controls such as ADO, RDO, DAO to perform insert, delete, update operation on database records.</li> <li>Concept of Crystal Report &amp; Data report.</li> <li>Activity 10</li> <li>Design Crystal Report in application.</li> <li>It should get print by particular search criteria.</li> <li>A Mini Project In VB 6.0(Teacher Shall Guide Topic on the above activities)</li> </ul>	Theory	
Events- load, Click, etc     Activity 7     Design Timer Control Application.     Check Start, stop events in Timer.  Module, Class Module, MDI, Menu Editor And Graphics Theory     Concept of module, class module, MDI, DLL's and how to use them.     Creating own menu using menu editor, popup menu.     Advanced controls: Common dialog box, Tree view, List view, rich text box Control, windows common controls, status bar, tab control, image list, MSchart.     Concept of class module, module MDI, DLL and how to use them Using RTF Control.  Activity 8     Design MDI Form.     Drag & Drop Menu Bar, status bar & tool bar on MDI.  Introduction to Database Connectivity and Report Generation. Theory     Concept of database, record, record set, connection DSN and DSN less connection     Data bound controls – text box, combo box, list box, DB grid, DB Combo, MS flex grid.     Visual Data Manager.     Database Controls – ADO, DAO, RDO.     Object connection, record set, parameter, cursor types, lock types. Activity 9     Use different database controls such as ADO, RDO, DAO to perform insert, delete, update operation on database records. Theory Concept of Crystal Report & Data report. Activity 10     Design Crystal Report & Data report.     Use crystal report in application.     It should get print by particular search criteria.	Timer Control	
Activity 7  Design Timer Control Application. Check Start, stop events in Timer.  Module, Class Module, MDI, Menu Editor And Graphics Theory  Concept of module, class module, MDI, DLL's and how to use them. Creating own menu using menu editor, popup menu. Advanced controls: Common dialog box, Tree view, List view, rich text box Control, windows common controls, status bar, tab control, image list, MSchart. Concept of class module, module MDI, DLL and how to use them Using RTF Control.  Activity 8  Design MDI Form. Drag & Drop Menu Bar, status bar & tool bar on MDI.  Introduction to Database Connectivity and Report Generation. Theory  Concept of database, record, record set, connection DSN and DSN less connection Data bound controls — text box, combo box, list box, DB grid, DB Combo, MS flex grid. Visual Data Manager. Database Controls- ADO, DAO, RDO. Object connection, record set, parameter, cursor types, lock types. Activity 9  Use different database controls such as ADO, RDO, DAO to perform insert, delete, update operation on database records. Concept of Crystal Report & Data report. Activity 10  Design Crystal Report & Data report.  Lis hould get print by particular search criteria.  A Mini Project In VB 6.0(Teacher Shall Guide Topic on the above activities)	<ul> <li>Basic controls like – line, shape, circle, RGB, Paint picture.</li> </ul>	
Design Timer Control Application. Check Start, stop events in Timer.  Module, Class Module, MDI, Menu Editor And Graphics Theory Concept of module, class module, MDI, DLL's and how to use them. Creating own menu using menu editor, popup menu. Advanced controls: Common dialog box, Tree view, List view, rich text box Control, windows common controls, status bar, tab control, image list, MSchart. Concept of class module, module MDI, DLL and how to use them Using RTF Control.  Activity 8 Design MDI Form. Drag & Drop Menu Bar, status bar & tool bar on MDI. Introduction to Database Connectivity and Report Generation. Theory Concept of database, record, record set, connection DSN and DSN less connection Data bound controls – text box, combo box, list box, DB grid, DB Combo, MS flex grid. Visual Data Manager. Database Controls- ADO, DAO, RDO. Object connection, record set, parameter, cursor types, lock types. Activity 9 Use different database controls such as ADO, RDO, DAO to perform insert, delete, update operation on database records. Theory Concept of Crystal Report & Data report. Activity 10 Design Crystal Report application. It should get print by particular search criteria. A Mini Project In VB 6.0(Teacher Shall Guide Topic on the above activities)	• Events- load, Click, etc	
Check Start, stop events in Timer.      Module, Class Module, MDI, Menu Editor And Graphics Theory     Concept of module, class module, MDI, DLL's and how to use them.     Creating own menu using menu editor, popup menu.     Advanced controls: Common dialog box, Tree view, List view, rich text box Control, windows common controls, status bar, tab control, image list, MSchart.     Concept of class module, module MDI, DLL and how to use them Using RTF Control.      Activity 8     Design MDI Form.     Drag & Drop Menu Bar, status bar & tool bar on MDI.  Introduction to Database Connectivity and Report Generation. Theory     Concept of database, record, record set, connection DSN and DSN less connection     Data bound controls – text box, combo box, list box, DB grid, DB Combo, MS flex grid.     Visual Data Manager.     Database Controls- ADO, DAO, RDO.     Object connection, record set, parameter, cursor types, lock types. Activity 9     Use different database controls such as ADO, RDO, DAO to perform insert, delete, update operation on database records. Theory Concept of Crystal Report & Data report. Activity 10     Design Crystal Report to Data report.      Use crystal report in application.     It should get print by particular search criteria.  A Mini Project In VB 6.0(Teacher Shall Guide Topic on the above activities)	Activity 7	
Module, Class Module, MDI, Menu Editor And Graphics Theory  Concept of module, class module, MDI, DLL's and how to use them. Creating own menu using menu editor, popup menu. Advanced controls: Common dialog box, Tree view, List view, rich text box Control, windows common controls, status bar, tab control, image list, MSchart. Concept of class module, module MDI, DLL and how to use them Using RTF Control.  Activity 8 Design MDI Form. Design MDI Form. Design MDI Form. Design MDI Form. Concept of database Connectivity and Report Generation. Theory Concept of database, record, record set, connection DSN and DSN less connection Data bound controls – text box, combo box, list box, DB grid, DB Combo, MS flex grid. Visual Data Manager. Database Controls- ADO, DAO, RDO. Object connection, record set, parameter, cursor types, lock types. Activity 9 Use different database controls such as ADO, RDO, DAO to perform insert, delete, update operation on database records. Theory Concept of Crystal Report & Data report. Activity 10 Design Crystal Report. Use crystal report in application. It should get print by particular search criteria.	<ul> <li>Design Timer Control Application.</li> </ul>	
Module, Class Module, MDI, Menu Editor And Graphics Theory  Concept of module, class module, MDI, DLL's and how to use them. Creating own menu using menu editor, popup menu. Advanced controls: Common dialog box, Tree view, List view, rich text box Control, windows common controls, status bar, tab control, image list, MSchart. Concept of class module, module MDI, DLL and how to use them Using RTF Control.  Activity 8 Design MDI Form. Design MDI Form. Design MDI Form. Design MDI Form. Concept of database Connectivity and Report Generation. Theory Concept of database, record, record set, connection DSN and DSN less connection Data bound controls – text box, combo box, list box, DB grid, DB Combo, MS flex grid. Visual Data Manager. Database Controls- ADO, DAO, RDO. Object connection, record set, parameter, cursor types, lock types. Activity 9 Use different database controls such as ADO, RDO, DAO to perform insert, delete, update operation on database records. Theory Concept of Crystal Report & Data report. Activity 10 Design Crystal Report. Use crystal report in application. It should get print by particular search criteria.	Check Start, stop events in Timer.	
<ul> <li>Concept of module, class module, MDI, DLL's and how to use them.</li> <li>Creating own menu using menu editor, popup menu.</li> <li>Advanced controls: Common dialog box, Tree view, List view, rich text box Control, windows common controls, status bar, tab control, image list, MSchart.</li> <li>Concept of class module, module MDI, DLL and how to use them Using RTF Control.</li> <li>Activity 8 <ul> <li>Design MDI Form.</li> <li>Drag &amp; Drop Menu Bar, status bar &amp; tool bar on MDI.</li> </ul> </li> <li>Introduction to Database Connectivity and Report Generation.  Theory <ul> <li>Concept of database, record, record set, connection DSN and DSN less connection</li> <li>Data bound controls – text box, combo box, list box, DB grid, DB Combo, MS flex grid.</li> <li>Visual Data Manager.</li> <li>Database Controls- ADO, DAO, RDO.</li> <li>Object connection, record set, parameter, cursor types, lock types.</li> </ul> </li> <li>Activity 9 <ul> <li>Use different database controls such as ADO, RDO, DAO to perform insert, delete, update operation on database records.</li> </ul> </li> <li>Theory <ul> <li>Concept of Crystal Report.</li> <li>Design Crystal Report.</li> <li>Use crystal report in application.</li> <li>It should get print by particular search criteria.</li> </ul> </li> <li>A Mini Project In VB 6.0(Teacher Shall Guide Topic on the above activities)</li> </ul>	Module, Class Module, MDI, Menu Editor And Graphics	
<ul> <li>Creating own menu using menu editor, popup menu.</li> <li>Advanced controls: Common dialog box, Tree view, List view, rich text box Control, windows common controls, status bar, tab control, image list, MSchart.</li> <li>Concept of class module, module MDI, DLL and how to use them Using RTF Control.</li> <li>Activity 8  <ul> <li>Design MDI Form.</li> <li>Drag &amp; Drop Menu Bar, status bar &amp; tool bar on MDI.</li> </ul> </li> <li>Introduction to Database Connectivity and Report Generation.  Theory  <ul> <li>Concept of database, record, record set, connection DSN and DSN less connection</li> <li>Data bound controls – text box, combo box, list box, DB grid, DB Combo, MS flex grid.</li> <li>Visual Data Manager.</li> <li>Database Controls- ADO, DAO, RDO.</li> <li>Object connection, record set, parameter, cursor types, lock types.</li> </ul> </li> <li>Activity 9  <ul> <li>Use different database controls such as ADO, RDO, DAO to perform insert, delete, update operation on database records.</li> </ul> </li> <li>Theory  <ul> <li>Concept of Crystal Report &amp; Data report.</li> </ul> </li> <li>Activity 10  <ul> <li>Design Crystal Report</li> <li>Use crystal report in application.</li> <li>It should get print by particular search criteria.</li> </ul> </li> <li>A Mini Project In VB 6.0(Teacher Shall Guide Topic on the above activities)</li> </ul>	Theory	
<ul> <li>Advanced controls: Common dialog box, Tree view, List view, rich text box Control, windows common controls, status bar, tab control, image list, MSchart.</li> <li>Concept of class module, module MDI, DLL and how to use them Using RTF Control.</li> <li>Activity 8         <ul> <li>Design MDI Form.</li> <li>Drag &amp; Drop Menu Bar, status bar &amp; tool bar on MDI.</li> </ul> </li> <li>Introduction to Database Connectivity and Report Generation.         <ul> <li>Theory</li> <li>Concept of database, record, record set, connection DSN and DSN less connection</li> <li>Data bound controls – text box, combo box, list box, DB grid, DB Combo, MS flex grid.</li> <li>Visual Data Manager.</li> <li>Database Controls- ADO, DAO, RDO.</li> <li>Object connection, record set, parameter, cursor types, lock types.</li> </ul> </li> <li>Activity 9         <ul> <li>Use different database controls such as ADO, RDO, DAO to perform insert, delete, update operation on database records.</li> <li>Theory Concept of Crystal Report &amp; Data report.</li> <li>Activity 10             <ul></ul></li></ul></li></ul>	<ul> <li>Concept of module, class module, MDI, DLL's and how to use them.</li> </ul>	
<ul> <li>Advanced controls: Common dialog box, Tree view, List view, rich text box Control, windows common controls, status bar, tab control, image list, MSchart.</li> <li>Concept of class module, module MDI, DLL and how to use them Using RTF Control.</li> <li>Activity 8         <ul> <li>Design MDI Form.</li> <li>Drag &amp; Drop Menu Bar, status bar &amp; tool bar on MDI.</li> </ul> </li> <li>Introduction to Database Connectivity and Report Generation.         <ul> <li>Theory</li> <li>Concept of database, record, record set, connection DSN and DSN less connection</li> <li>Data bound controls – text box, combo box, list box, DB grid, DB Combo, MS flex grid.</li> <li>Visual Data Manager.</li> <li>Database Controls- ADO, DAO, RDO.</li> <li>Object connection, record set, parameter, cursor types, lock types.</li> </ul> </li> <li>Activity 9         <ul> <li>Use different database controls such as ADO, RDO, DAO to perform insert, delete, update operation on database records.</li> <li>Theory Concept of Crystal Report &amp; Data report.</li> <li>Activity 10             <ul></ul></li></ul></li></ul>	<ul> <li>Creating own menu using menu editor, popup menu.</li> </ul>	
text box Control, windows common controls, status bar, tab control, image list, MSchart.  Concept of class module, module MDI, DLL and how to use them Using RTF Control.  Activity 8  Design MDI Form. Drag & Drop Menu Bar, status bar & tool bar on MDI.  Introduction to Database Connectivity and Report Generation.  Theory  Concept of database, record, record set, connection DSN and DSN less connection  Data bound controls – text box, combo box, list box, DB grid, DB Combo, MS flex grid. Visual Data Manager. Database Controls- ADO, DAO, RDO. Object connection, record set, parameter, cursor types, lock types.  Activity 9  Use different database controls such as ADO, RDO, DAO to perform insert, delete, update operation on database records.  Theory Concept of Crystal Report & Data report. Activity 10  Design Crystal Report. Use crystal report in application. It should get print by particular search criteria.		
image list, MSchart.  Concept of class module, module MDI, DLL and how to use them Using RTF Control.  Activity 8  Design MDI Form.  Drag & Drop Menu Bar, status bar & tool bar on MDI.  Introduction to Database Connectivity and Report Generation. Theory  Concept of database, record, record set, connection DSN and DSN less connection  Data bound controls – text box, combo box, list box, DB grid, DB Combo, MS flex grid.  Visual Data Manager.  Database Controls- ADO, DAO, RDO.  Object connection, record set, parameter, cursor types, lock types.  Activity 9  Use different database controls such as ADO, RDO, DAO to perform insert, delete, update operation on database records.  Theory Concept of Crystal Report & Data report.  Activity 10  Design Crystal Report.  Use crystal report in application.  It should get print by particular search criteria.		
Using RTF Control.  Activity 8  Design MDI Form. Drag & Drop Menu Bar, status bar & tool bar on MDI.  Introduction to Database Connectivity and Report Generation. Theory  Concept of database, record, record set, connection DSN and DSN less connection Data bound controls – text box, combo box, list box, DB grid, DB Combo, MS flex grid. Visual Data Manager. Database Controls- ADO, DAO, RDO. Object connection, record set, parameter, cursor types, lock types.  Activity 9  Use different database controls such as ADO, RDO, DAO to perform insert, delete, update operation on database records. Theory Concept of Crystal Report & Data report. Activity 10  Design Crystal Report. Use crystal report in application. It should get print by particular search criteria.		2
Activity 8  Design MDI Form. Drag & Drop Menu Bar, status bar & tool bar on MDI.  Introduction to Database Connectivity and Report Generation. Theory  Concept of database, record, record set, connection DSN and DSN less connection Data bound controls – text box, combo box, list box, DB grid, DB Combo, MS flex grid. Visual Data Manager. Database Controls- ADO, DAO, RDO. Object connection, record set, parameter, cursor types, lock types. Activity 9  Use different database controls such as ADO, RDO, DAO to perform insert, delete, update operation on database records. Theory Concept of Crystal Report & Data report. Activity 10 Design Crystal Report. Use crystal report in application. It should get print by particular search criteria.	<ul> <li>Concept of class module, module MDI, DLL and how to use them</li> </ul>	
<ul> <li>Design MDI Form.</li> <li>Drag &amp; Drop Menu Bar, status bar &amp; tool bar on MDI.</li> <li>Introduction to Database Connectivity and Report Generation. Theory  <ul> <li>Concept of database, record, record set, connection DSN and DSN less connection</li> <li>Data bound controls – text box, combo box, list box, DB grid, DB Combo, MS flex grid.</li> <li>Visual Data Manager.</li> <li>Database Controls- ADO, DAO, RDO.</li> <li>Object connection, record set, parameter, cursor types, lock types.</li> </ul> </li> <li>Activity 9  <ul> <li>Use different database controls such as ADO, RDO, DAO to perform insert, delete, update operation on database records.</li> </ul> </li> <li>Theory  <ul> <li>Concept of Crystal Report &amp; Data report.</li> </ul> </li> <li>Activity 10  <ul> <li>Design Crystal Report.</li> <li>Use crystal report in application.</li> <li>It should get print by particular search criteria.</li> </ul> </li> <li>A Mini Project In VB 6.0(Teacher Shall Guide Topic on the above activities)</li> </ul>	Using RTF Control.	
<ul> <li>Drag &amp; Drop Menu Bar, status bar &amp; tool bar on MDI.</li> <li>Introduction to Database Connectivity and Report Generation. Theory  <ul> <li>Concept of database, record, record set, connection DSN and DSN less connection</li> <li>Data bound controls – text box, combo box, list box, DB grid, DB Combo, MS flex grid.</li> <li>Visual Data Manager.</li> <li>Database Controls- ADO, DAO, RDO.</li> <li>Object connection, record set, parameter, cursor types, lock types.</li> </ul> </li> <li>Activity 9  <ul> <li>Use different database controls such as ADO, RDO, DAO to perform insert, delete, update operation on database records.</li> </ul> </li> <li>Theory Concept of Crystal Report &amp; Data report. <ul> <li>Activity 10</li> <li>Design Crystal Report.</li> <li>Use crystal report in application.</li> <li>It should get print by particular search criteria.</li> </ul> </li> <li>A Mini Project In VB 6.0(Teacher Shall Guide Topic on the above activities)</li> </ul>	Activity 8	
<ul> <li>Introduction to Database Connectivity and Report Generation.         Theory         <ul> <li>Concept of database, record, record set, connection DSN and DSN less connection</li> <li>Data bound controls – text box, combo box, list box, DB grid, DB Combo, MS flex grid.</li> <li>Visual Data Manager.</li> <li>Database Controls- ADO, DAO, RDO.</li> <li>Object connection, record set, parameter, cursor types, lock types.</li> </ul> </li> <li>Activity 9         <ul> <li>Use different database controls such as ADO, RDO, DAO to perform insert, delete, update operation on database records.</li> <li>Theory Concept of Crystal Report &amp; Data report.</li> <li>Activity 10</li></ul></li></ul>	<ul> <li>Design MDI Form.</li> </ul>	
<ul> <li>Concept of database, record, record set, connection DSN and DSN less connection</li> <li>Data bound controls – text box, combo box, list box, DB grid, DB Combo, MS flex grid.</li> <li>Visual Data Manager.</li> <li>Database Controls- ADO, DAO, RDO.</li> <li>Object connection, record set, parameter, cursor types, lock types.</li> <li>Activity 9  <ul> <li>Use different database controls such as ADO, RDO, DAO to perform insert, delete, update operation on database records.</li> </ul> </li> <li>Theory Concept of Crystal Report &amp; Data report.</li> <li>Activity 10  <ul> <li>Design Crystal Report.</li> <li>Use crystal report in application.</li> <li>It should get print by particular search criteria.</li> </ul> </li> <li>A Mini Project In VB 6.0(Teacher Shall Guide Topic on the above activities)</li> </ul>	<ul> <li>Drag &amp; Drop Menu Bar, status bar &amp; tool bar on MDI.</li> </ul>	
<ul> <li>Concept of database, record, record set, connection DSN and DSN less connection</li> <li>Data bound controls – text box, combo box, list box, DB grid, DB Combo, MS flex grid.</li> <li>Visual Data Manager.</li> <li>Database Controls- ADO, DAO, RDO.</li> <li>Object connection, record set, parameter, cursor types, lock types.</li> <li>Activity 9  <ul> <li>Use different database controls such as ADO, RDO, DAO to perform insert, delete, update operation on database records.</li> </ul> </li> <li>Theory Concept of Crystal Report &amp; Data report.</li> <li>Activity 10  <ul> <li>Design Crystal Report.</li> <li>Use crystal report in application.</li> <li>It should get print by particular search criteria.</li> </ul> </li> <li>A Mini Project In VB 6.0(Teacher Shall Guide Topic on the above activities)</li> </ul>	• Introduction to Database Connectivity and Report Generation.	
less connection  • Data bound controls – text box, combo box, list box, DB grid, DB Combo, MS flex grid.  • Visual Data Manager.  • Database Controls- ADO, DAO, RDO.  • Object connection, record set, parameter, cursor types, lock types.  Activity 9  • Use different database controls such as ADO, RDO, DAO to perform insert, delete, update operation on database records.  Theory Concept of Crystal Report & Data report.  Activity 10  • Design Crystal Report.  • Use crystal report in application.  • It should get print by particular search criteria.  • A Mini Project In VB 6.0(Teacher Shall Guide Topic on the above activities)	Theory	
<ul> <li>Data bound controls – text box, combo box, list box, DB grid, DB Combo, MS flex grid.</li> <li>Visual Data Manager.</li> <li>Database Controls- ADO, DAO, RDO.</li> <li>Object connection, record set, parameter, cursor types, lock types.</li> <li>Activity 9         <ul> <li>Use different database controls such as ADO, RDO, DAO to perform insert, delete, update operation on database records.</li> </ul> </li> <li>Theory Concept of Crystal Report &amp; Data report.         <ul> <li>Activity 10</li> <li>Design Crystal Report.</li> <li>Use crystal report in application.</li> <li>It should get print by particular search criteria.</li> </ul> </li> <li>A Mini Project In VB 6.0(Teacher Shall Guide Topic on the above activities)</li> </ul>	<ul> <li>Concept of database, record, record set, connection DSN and DSN</li> </ul>	
Combo, MS flex grid.  Visual Data Manager.  Database Controls- ADO, DAO, RDO.  Object connection, record set, parameter, cursor types, lock types.  Activity 9  Use different database controls such as ADO, RDO, DAO to perform insert, delete, update operation on database records.  Theory Concept of Crystal Report & Data report.  Activity 10  Design Crystal Report.  Use crystal report in application.  It should get print by particular search criteria.  A Mini Project In VB 6.0(Teacher Shall Guide Topic on the above activities)	less connection	
<ul> <li>Visual Data Manager.</li> <li>Database Controls- ADO, DAO, RDO.</li> <li>Object connection, record set, parameter, cursor types, lock types.</li> <li>Activity 9         <ul> <li>Use different database controls such as ADO, RDO, DAO to perform insert, delete, update operation on database records.</li> </ul> </li> <li>Theory Concept of Crystal Report &amp; Data report.</li> <li>Activity 10         <ul> <li>Design Crystal Report.</li> <li>Use crystal report in application.</li> <li>It should get print by particular search criteria.</li> </ul> </li> <li>A Mini Project In VB 6.0(Teacher Shall Guide Topic on the above activities)</li> </ul>	<ul> <li>Data bound controls – text box, combo box, list box, DB grid, DB</li> </ul>	
<ul> <li>Database Controls- ADO, DAO, RDO.</li> <li>Object connection, record set, parameter, cursor types, lock types.</li> <li>Activity 9         <ul> <li>Use different database controls such as ADO, RDO, DAO to perform insert, delete, update operation on database records.</li> </ul> </li> <li>Theory Concept of Crystal Report &amp; Data report.</li> <li>Activity 10         <ul> <li>Design Crystal Report.</li> <li>Use crystal report in application.</li> <li>It should get print by particular search criteria.</li> </ul> </li> <li>A Mini Project In VB 6.0(Teacher Shall Guide Topic on the above activities)</li> </ul>	Combo, MS flex grid.	
<ul> <li>Object connection, record set, parameter, cursor types, lock types.</li> <li>Activity 9         <ul> <li>Use different database controls such as ADO, RDO, DAO to perform insert, delete, update operation on database records.</li> </ul> </li> <li>Theory Concept of Crystal Report &amp; Data report.</li> <li>Activity 10         <ul> <li>Design Crystal Report.</li> <li>Use crystal report in application.</li> <li>It should get print by particular search criteria.</li> </ul> </li> <li>A Mini Project In VB 6.0(Teacher Shall Guide Topic on the above activities)</li> </ul>	Visual Data Manager.	
Activity 9  • Use different database controls such as ADO, RDO, DAO to perform insert, delete, update operation on database records.  Theory Concept of Crystal Report & Data report.  Activity 10  • Design Crystal Report.  • Use crystal report in application.  • It should get print by particular search criteria.  • A Mini Project In VB 6.0(Teacher Shall Guide Topic on the above activities)	<ul> <li>Database Controls- ADO, DAO, RDO.</li> </ul>	
<ul> <li>Use different database controls such as ADO, RDO, DAO to perform insert, delete, update operation on database records.</li> <li>Theory Concept of Crystal Report &amp; Data report.</li> <li>Activity 10</li> <li>Design Crystal Report.</li> <li>Use crystal report in application.</li> <li>It should get print by particular search criteria.</li> <li>A Mini Project In VB 6.0(Teacher Shall Guide Topic on the above activities)</li> </ul>	Object connection, record set, parameter, cursor types, lock types.	
<ul> <li>Use different database controls such as ADO, RDO, DAO to perform insert, delete, update operation on database records.</li> <li>Theory Concept of Crystal Report &amp; Data report.</li> <li>Activity 10</li> <li>Design Crystal Report.</li> <li>Use crystal report in application.</li> <li>It should get print by particular search criteria.</li> <li>A Mini Project In VB 6.0(Teacher Shall Guide Topic on the above activities)</li> </ul>	Activity 9	2
Theory Concept of Crystal Report & Data report.  Activity 10  Design Crystal Report.  Use crystal report in application.  It should get print by particular search criteria.  A Mini Project In VB 6.0(Teacher Shall Guide Topic on the above activities)		3
Activity 10  Design Crystal Report.  Use crystal report in application.  It should get print by particular search criteria.  A Mini Project In VB 6.0(Teacher Shall Guide Topic on the above activities)	perform insert, delete, update operation on database records.	
<ul> <li>Design Crystal Report.</li> <li>Use crystal report in application.</li> <li>It should get print by particular search criteria.</li> <li>A Mini Project In VB 6.0(Teacher Shall Guide Topic on the above activities)</li> </ul>		
<ul> <li>Use crystal report in application.</li> <li>It should get print by particular search criteria.</li> <li>A Mini Project In VB 6.0(Teacher Shall Guide Topic on the above activities)</li> </ul>	Activity 10	
<ul> <li>It should get print by particular search criteria.</li> <li>A Mini Project In VB 6.0(Teacher Shall Guide Topic on the above activities)</li> </ul>	Design Crystal Report.	
A Mini Project In VB 6.0(Teacher Shall Guide Topic on the above activities)	Use crystal report in application.	
	It should get print by particular search criteria.	
<b>Theory</b> Guidelines about developing the projects.	• A Mini Project In VB 6.0(Teacher Shall Guide Topic on the above activities)	
	<b>Theory</b> Guidelines about developing the projects.	

Activity 11	
Analyze the project.	
Design the project.	
<ul> <li>Develop project as per specification.</li> </ul>	2
Test the project.	
Prepare the project for demonstration.	

#### **Intellectual Skills:**

- 1) Design various types of forms.
- 2) Use of controls.

#### **Motor Skills:**

- 1) Develop windows application.
- 2) Develop crystal reports.

#### **List of Practical:**

Note: Any 8 out of 10 practicals will be performed by each student including Mini project.

- 1. Understand GUI Environment
  - Visual Basic : its importance
  - Installation on VB
  - Awareness of various elements of VB IDE
  - Form: its use, extension Controls and their use
- 2. Create a VB application to design simple calculator using Textbox, Labels and Command Button.
- 3. Create a VB application to use Date, Time, String, Mathematical, Function with the help of Textbox, Label, Radio Button, Check Box, Combo Box and Command button.
- 4. Create a VB application using chart and grid control.
- 5. Create a VB application using Directory, Drives, File List and Dialog Box control and display the available Directories, Drives, Files in the system.
- 6. Create a VB application using timer control with facility of start, stop, reset using command button and Text Box.
- 7. Create a Text Editor with Menu having Cut, Copy, Paste Replace Text and save File using RTF Control.
- 8. Create a MDI form including Menu Bar, Tool Bar, Tool Bar and Status bar and common dialog control.
- 9. Create a Database application using different database controls and perform insert, delete, update operations on database records and display data flexgrid / datagrid.

- 10. Create a crystal report and fetch records from the database to crystal report.
- 11. Develop a Mini Project.

### **Learning Resources:**

Sr. No.	Author	Title	Publisher
1	Steven Holzner	Visual Basic 6 Programing (Black Book)	Dream Tech Press
2	Greg Perry with Sanjaya Hettihewa	SAMS Visual basic 6	Pearson
3	Bradley, Millspaugh	Programming in Visual Basic 6.0	Tata McGraw Hill
4	Mahmmod Azam	Programming with Visual Basic 6.0	Vikas Publishing House.

### Web links:

For Tutorials: www.vbtutor.net/vb6

Software Tool:-

Visual Basic 6.0 or Higher Versions.

**Course Name: Computer Engineering Group** 

Course Code: CO/CM/IF/CD/CW

**Semester**: Third

**Subject Title: Professional Practices-I** 

Subject Code: 17027

#### **Teaching and Examination Scheme:**

Teaching Scheme			Examination Scheme					
TH	TU	PR	PAPER HRS	TH	PR	OR	TW	TOTAL
		03		1		1	50@	50

#### **Rationale:**

Most of the diploma holders join industries. Due to globalization and competition in the industrial and service sectors the selection for the job is based on campus interviews or competitive tests.

While selecting candidates a normal practice adopted is to see general confidence, ability to communicate and attitude, in addition to basic technological concepts.

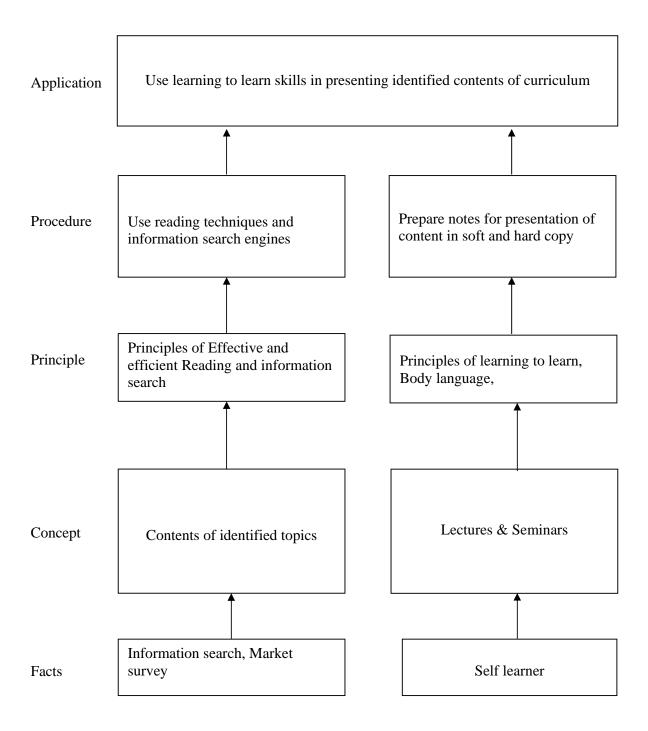
The purpose of introducing professional practices is to provide a platform to students to undergo activities which will enable them to develop self confidence. Industrial visits, expert lectures, seminars on technical topics and group discussions are planned in a semester so that there will be increased participation of students in learning process.

#### **Objectives**:

#### **Intellectual Skills:**

Student will be able to:

- 1. Acquire information from different sources.
- 2. Prepare notes for given topic.
- 3. Present given topic in a seminar.
- 4. Interact with peers to share thoughts.
- 5. Prepare a report on industrial visit, expert lecture.



# **Contents:**

Activity	Name of Activity	Hours
	Information Search:	
01	Collect information from internet / newspaper / periodicals / magazines etc. Groups (4 to 5 students) have to search/collect information about any one of the following topic. Students will have to submit a report of about 5-10 pages. i) Manufacturing and costing of Computer hardware and software. ii) Advances in software Technology. iii) Information search related to IT Companies (Working Environment) iv) Information search related to Hardware & Networking Companies (Products and Features) v) E-Business. vi) Making a business plan. Vii) Information about Legendary Personalities through suitable websites (eg.	08
	youtube).	
	Lectures by Professional / industrial Expert to be organized from the	
	following areas (any one)	
0.5	1. Project presentation tips.	0.0
02	2. Spoken English.	08
	<ul><li>3. Personality development.</li><li>4. Current trends in IT.</li></ul>	
	5. How to develop positive thinking.	
	Market Survey:	
03	<ul> <li>a) A group of four students is expected to Collect 4 to 6 advertises showing job opportunities for C++, RDBMS, Java, VB, .Net, hardware engineer etc. from newspaper and online resources as well as personally visiting the relevant industries and offices.</li> <li>b) Visit any one industry and find the knowledge and skills required for C++, RDBMS, Java Technologies. May also Visit related website.</li> </ul>	10
	Seminar:	
04	Seminar on any one of the following topics suggested below:  A Group of students (4 to5)has to search / collect information about the topic through literature survey, visit and discussions with experts/ concerned persons:  Student will have to submit a report of about 5- 10 pages and deliver a seminar for 10 minutes.  1) 3G/4G Technology.  2) Cloud Computing.  3) Hacking.  4) Robotics.  5) DNA Computing.  6) Nano Technology.  7) Robot Surgery.  8) HD Technology.  9) Smartphones.  10) ERP/SAP.  Faculty can suggest any other latest topic.	10
	List of Mini Projects (Any One).	
05	1. Hotel reservation software	12
05	(may use-C,C++,RDBMS,VB)	12
	2. Library management software (may use C,C++, RDBMS, VB)	

Projects.
4. Small Hardware, electronics, embedded, toys, animation based

# **Learning Resources:**

# **Books:**

Sr. No.	Title	Author	Publisher
1	Personality Development and soft skills	Barun K. Mitra	Oxford University Press
2.	Entrepreneurship	Rajeev Roy	Oxford University Press
3	Second & Third semester subjects reference Books		
4	Journals and magazines – IEEE Journals, IT Technologies		
5	Local newspapers and events		

### **Websites:**

- 1. http://www.oupinheonline.com
- 2. http://www.seminarforyou.com